NATIONAL SURVEY OF ALBANIA

October-November 2024



A PROJECT OF THE INTERNATIONAL REPUBLICAN INSTITUTE

Detailed Methodology

- The survey was conducted on behalf of the International Republican Institute's <u>Center for</u> <u>Insights in Survey Research</u> by <u>IDRA Research & Consulting</u>.
- Data was collected between October 3 and November 2, 2024 through the Computer Assisted Personal Interviewing (CAPI) technique, administered through face-to-face interviews in respondents' homes.
- The sample consisted of n=1,200 Albanian citizens, aged 18 and older.
- A multi-stage probability sampling method was used to design a nationally representative sample. The sample was stratified by region and by urban/rural residency, followed by a random selection of primary sampling units (PSUs) within each stratum. The random route method was applied to select the respondents on predefined age and gender quotas to keep sample representativeness. The sampling frame was based on the Albania Census 2023 data.
- The achieved sample was weighted for age groups, region by urbanicity, gender, and education parameters according to the 2023 Census.
- The response rate was 51%.
- The margin of error for the mid-range full sample does not exceed ±2.8 percentage points.
- Charts and graphs may not add up to 100% due to rounding.

Frequently Cited Disaggregate Bases

Disaggregate	Category	Base		
Age Group	18-35	n = 330		
	36-55	n = 371		
	56+	n = 499		
Gender	Men	n = 588		
	Women	n = 612		
Urbanicity	Urban	n = 700		
	Rural	n = 500		
Educational Attainment	Primary or Less*	n = 544		
	Secondary	n = 404		
	University or higher	n = 252		
Margin of error will vary with sample size n. Cited bases are weighted. *Primary education lasts for 9 years				

Frequently Cited Disaggregate Bases

Disaggregate	Category	Base			
Region	South-West (Berat, Fier, Vlore)	n = 269			
	South-East (Gjirokaster, Korce)	n = 119			
	North (Diber, Kukes, Lezhe, Shkoder)	n = 207			
	Central (Durres, Elbasan, Tirane)	n = 605			
Country Direction	In the right direction	n = 626			
Respondents were asked the following: In, general, would you say that our country is heading in the right or in the wrong direction? *Those responding with 'Don't know' or who refused to	In the wrong direction	n = 527			
answer (n=47) are not displayed.					
Intent to vote	Would vote for Democratic Party	n = 214			
Respondents were asked the following: For which party or independent candidate do you intend to vote in the 2025 Parliamentary elections?					
*Parties other than the top two parties are not displayed. Those responding Refused or Don't Know (n=182) are not displayed.	Would vote for Socialist Party	n = 579			
Likelihood to vote	Likely to vote	n = 976			
Respondents were asked the following: How likely or unlikely are you to vote in the 2025 Parliamentary elections?	Unlikely to vote	n = 188			
Margin of error will vary with sample size n. Cited bases are weighted.					

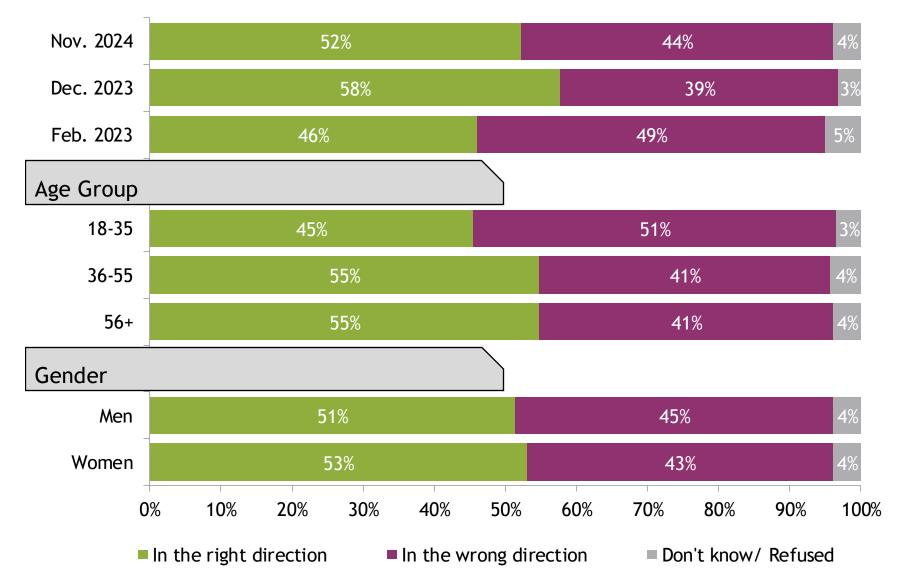
Poll	Fieldwork Dates	Total Sample Size	
National Survey of Albania (CAPI)	November 17 - December 12, 2023	n = 1,798	
<u>National Survey of Albania</u> (CAPI)	January 29 - February 13, 2023	n = 1,200	

General Assessment and Outlook



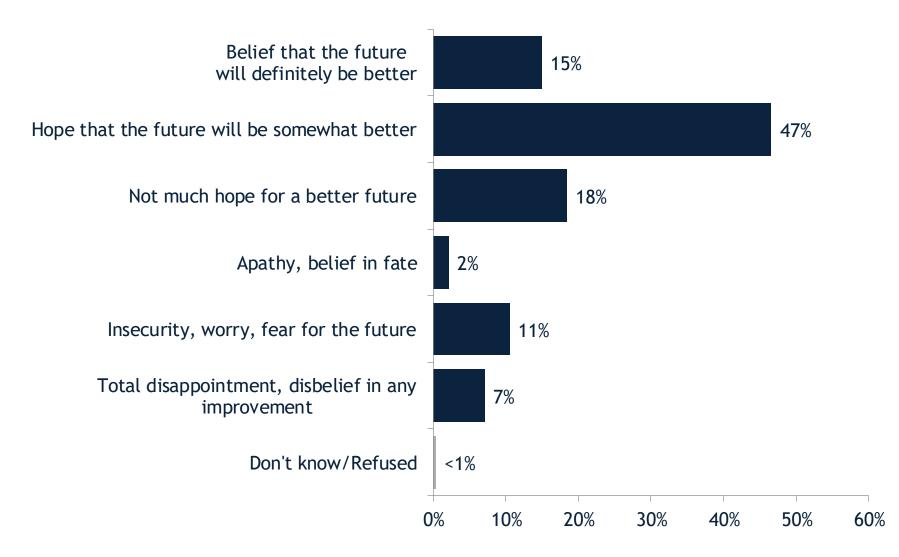
A PROJECT OF THE INTERNATIONAL REPUBLICAN INSTITUTE

In general, would you say that our country is heading in the right direction or the wrong direction?



k

How would you evaluate the prevailing mood of our country's population?



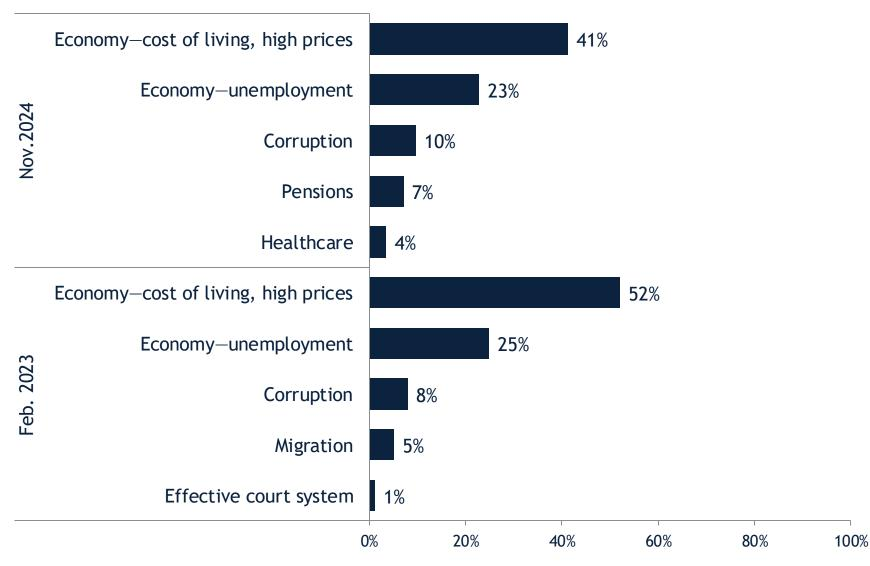
What is the most important problem facing our country today? What is the second most? What is the third most?

(Spontaneous response)

	Overall	First	Second	Third
	(multiple responses)	Response	Response	Response
Economy-cost of living, high prices	80%	41%	28%	11%
Economy-unemployment	45%	23%	15%	8%
Corruption	36%	10%	12%	16%
Pensions	24%	7%	9 %	9 %
Healthcare	23%	4%	9 %	11%
Crime/Public Safety	17%	3%	6 %	9 %
Migration	14%	4%	4%	7%
Infrastructure	9 %	2%	2%	5%
Education	6%	1%	2%	3%
Social services/benefits	4%	<1%	1%	3%
Effective court system	4%	<1%	2%	2%
Agriculture	4%	1%	2%	2%
Illicit drugs	3%	<1%	1%	2%
Water	3%	1%	2%	1%
Housing	3%	<1%	1%	2%
No problem	2%	2%	3%	5%
Other	6%	2%	1%	3%
Don't know/Refused	1%	1%	0%	1%

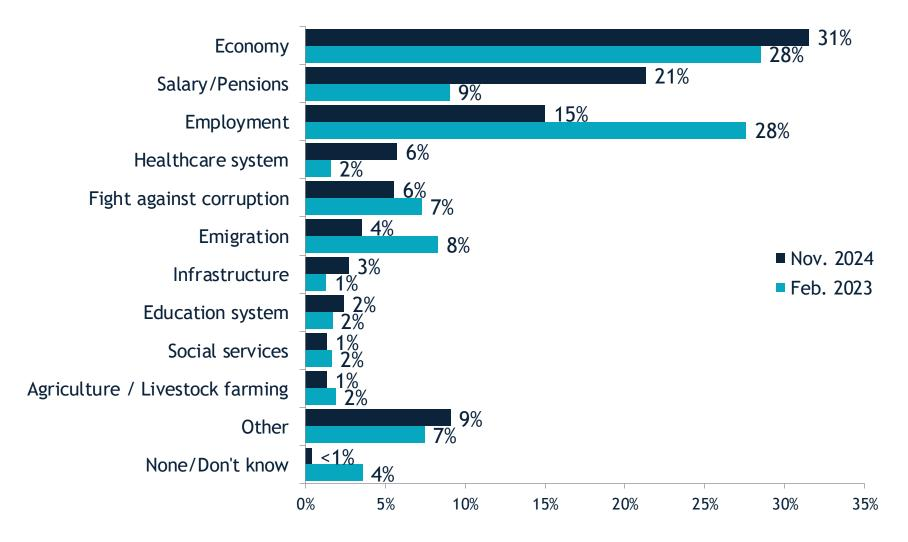
What is the most important problem facing our country today?

(Spontaneous response; first response displayed, top 5 responses by wave)

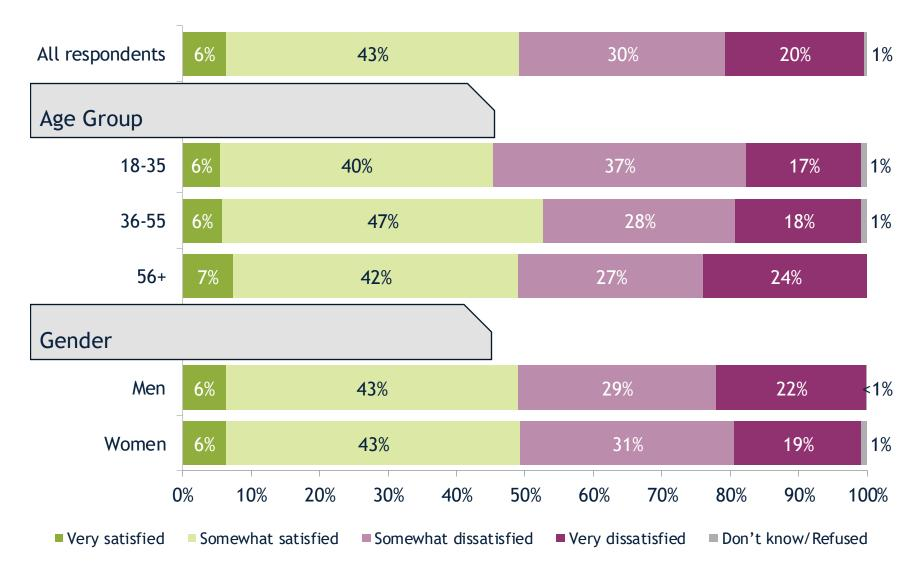


What specific issue should be the top priority for the government to address?

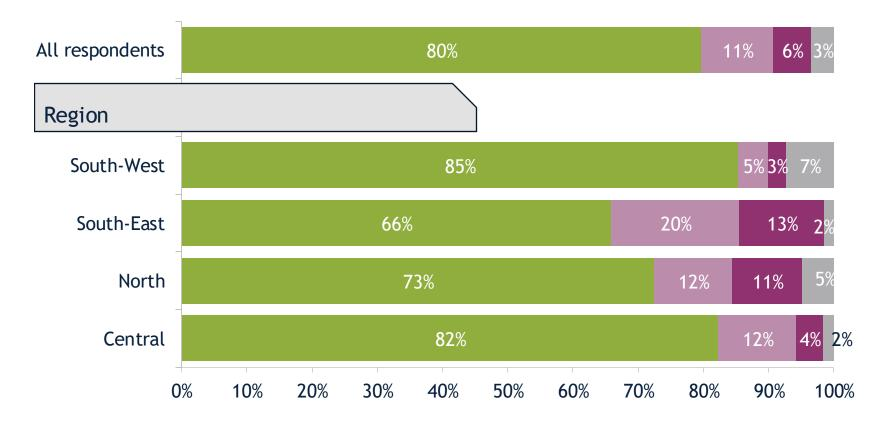
(Spontaneous Response)



How satisfied or dissatisfied are you with the way democracy is developing in our country?



Do you believe that democracy is the best possible form of government for our country or not?



Yes, it is the best possible form of government for our country

No, there are other forms of government that could be equally good for our country

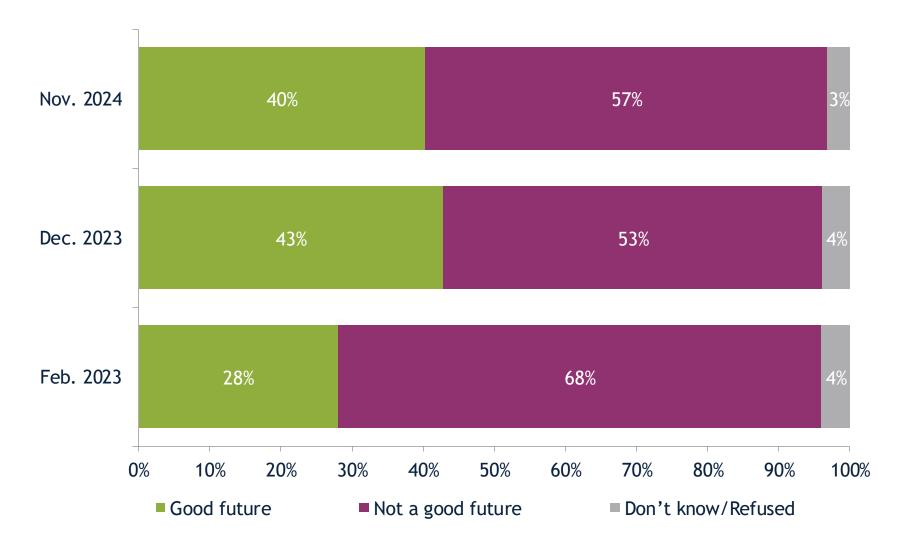
No, there are other forms of government that are better than democracy

Don't know/ Refused

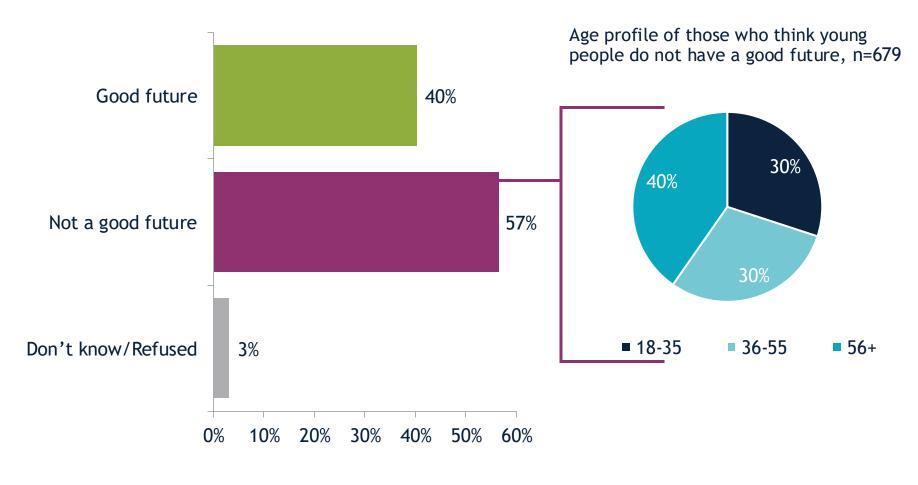
Do you consider our country to be governed in the interest of the majority of people or in the interest of some groups?



Do you think that today's generation of young people has a good future in our country or not?

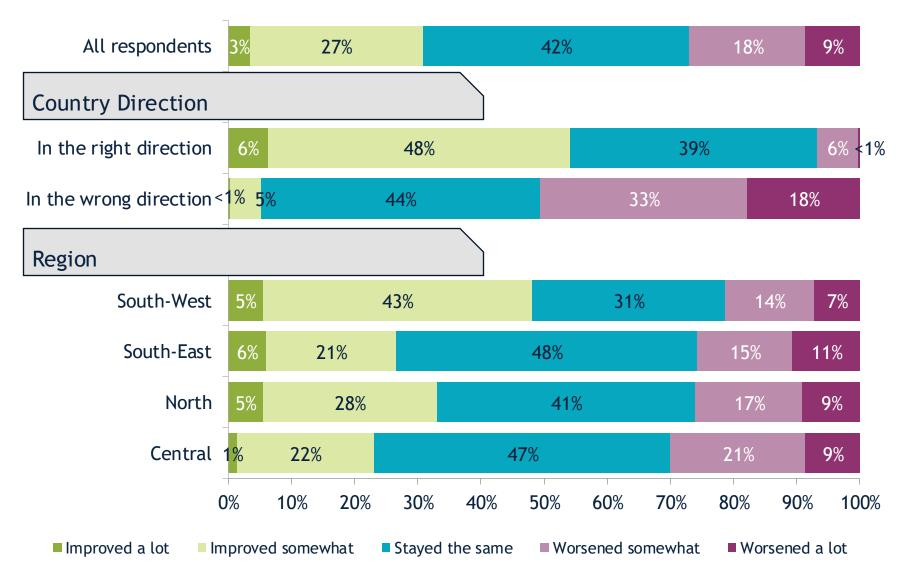


Do you think that today's generation of young people has a good future in our country or not?



■ Good future ■ Not a good future ■ Don't know/Refused

Over the last 6 months, how has the economic situation of your household changed?



In the coming 6 months how do you expect the economic situation of your household to change?



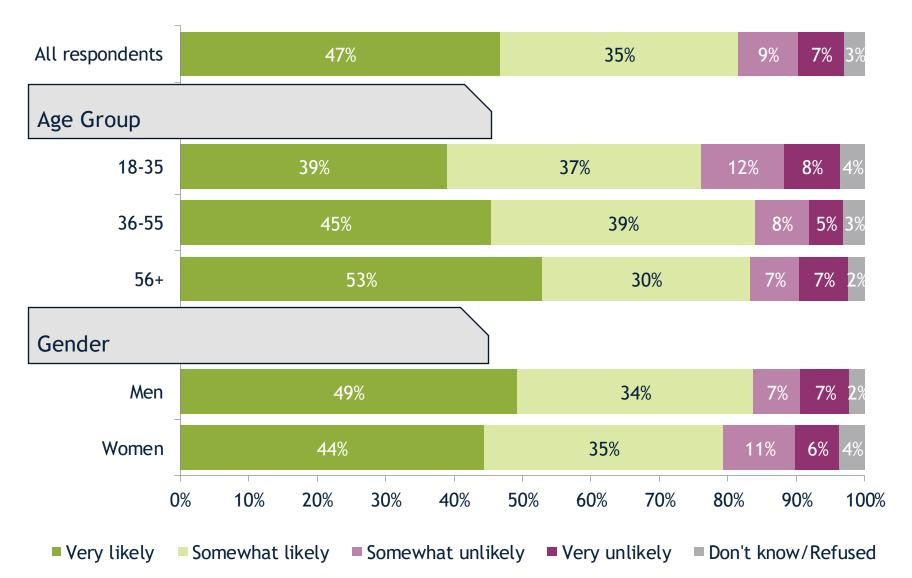
Improve a lot Improve somewhat Stay the same Worsen somewhat Worsen a lot Don't know/Refused

Elections-Upcoming

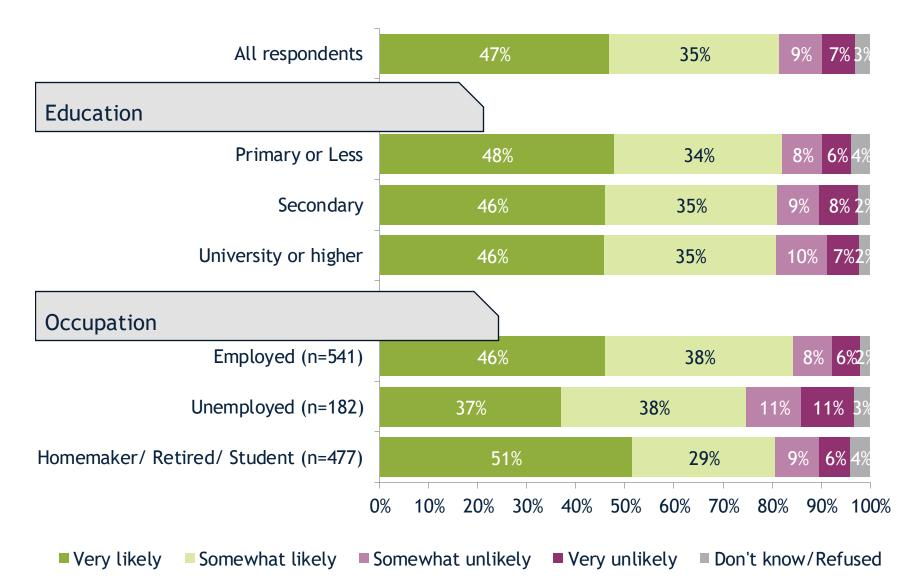


A PROJECT OF THE INTERNATIONAL REPUBLICAN INSTITUTE

How likely or unlikely are you to vote in the 2025 Parliamentary elections?



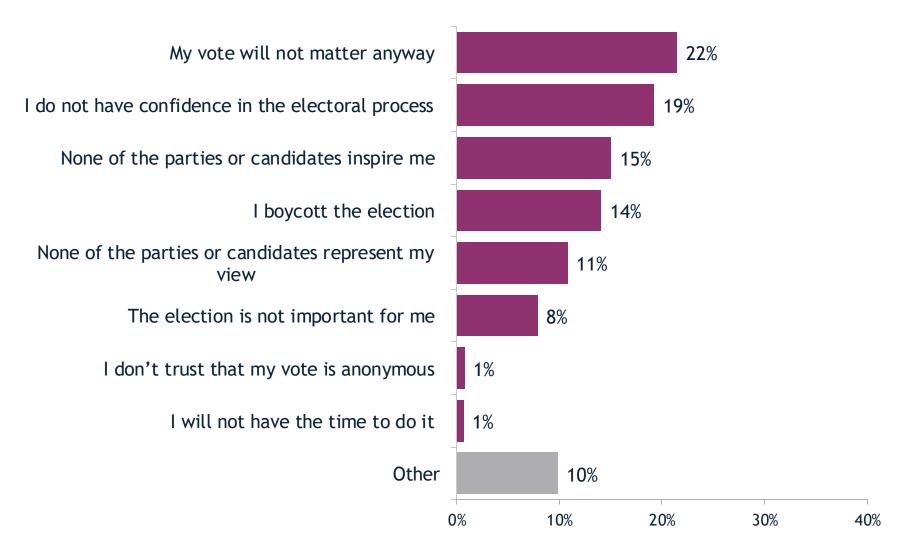
How likely or unlikely are you to vote in the 2025 Parliamentary elections?



*Employed includes (employed in a paid job full-time and part-time; self-employed full-time and part-time), Unemployed includes (unemployed, 21 looking and not looking for a job)

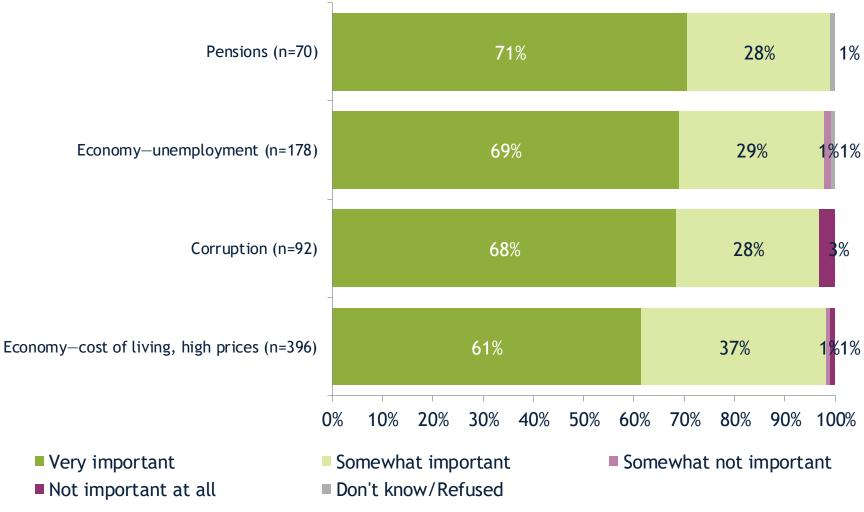
Why are you very unlikely to vote in the 2025 Parliamentary elections?

(Spontaneous response; among very unlikely voters, n=81)



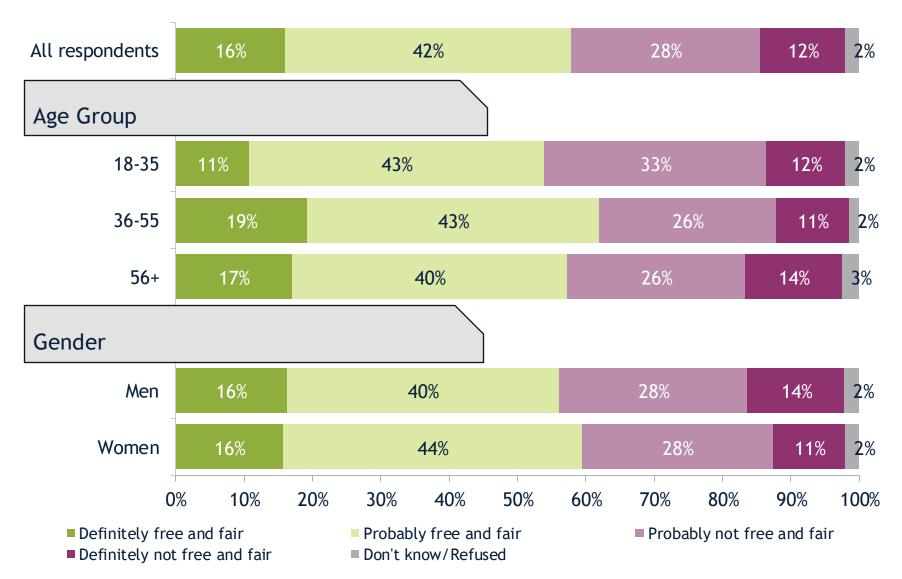
You said that [ITEM] was the most important problem facing the country today. If the Parliamentary Elections were being held today, how important would this issue be in determining who you would vote for Parliament?

(Among respondents who named a party to vote for in the 2025 Parliamentary Elections and among those who identified a specific issue as the most important problem facing the country)

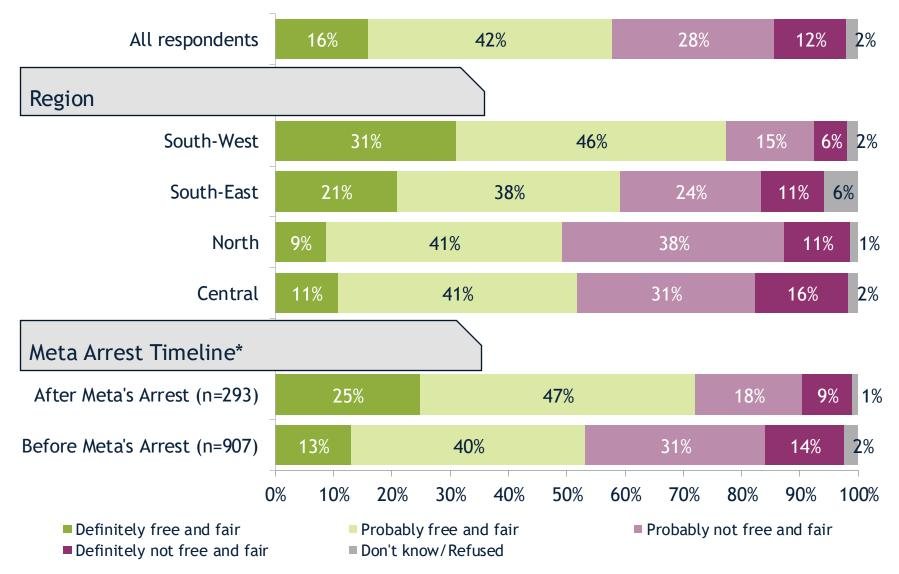


*Items with n<50 were excluded from this chart

Do you feel that the upcoming elections will be free and fair or not?

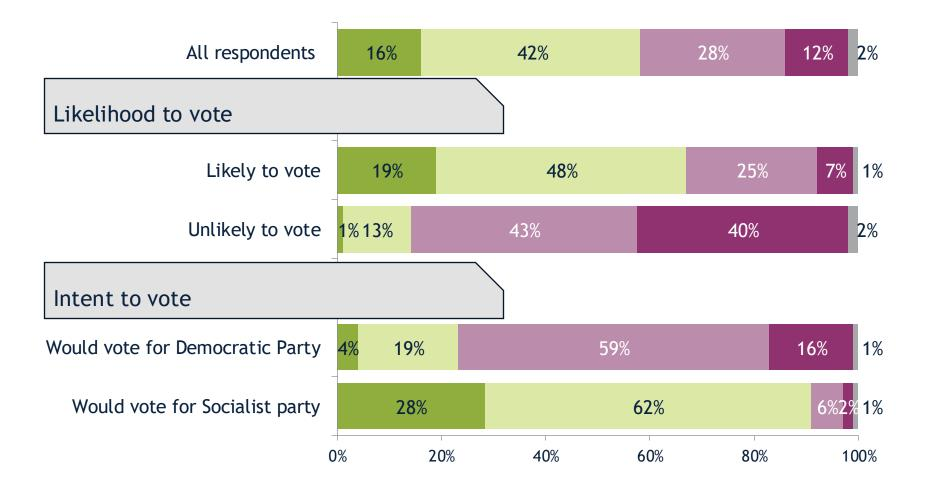


Do you feel that the upcoming elections will be free and fair or not?



*Former President Ilir Meta was arrested on corruption-related charges on October 21, 2024, nearly three weeks into the survey's fieldwork period.

Do you feel that the upcoming elections will be free and fair or not?



- Definitely free and fair
- Probably free and fair
- Definitely not free and fair
- Don't know/Refused

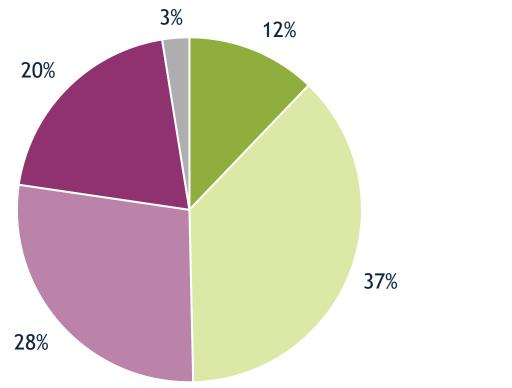
Probably not free and fair

Elections—System



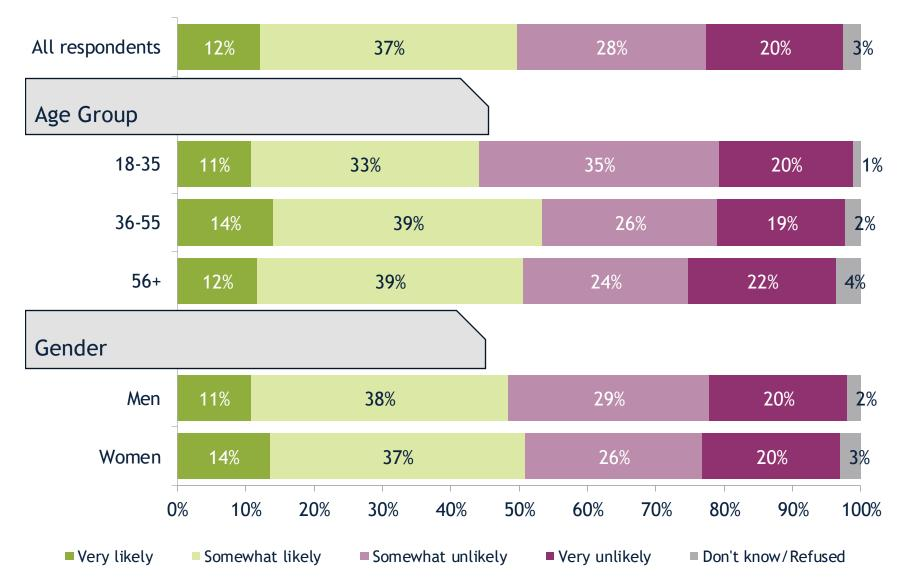
A PROJECT OF THE INTERNATIONAL REPUBLICAN INSTITUTE

How likely or unlikely are ordinary people able to influence decisions made in our country?

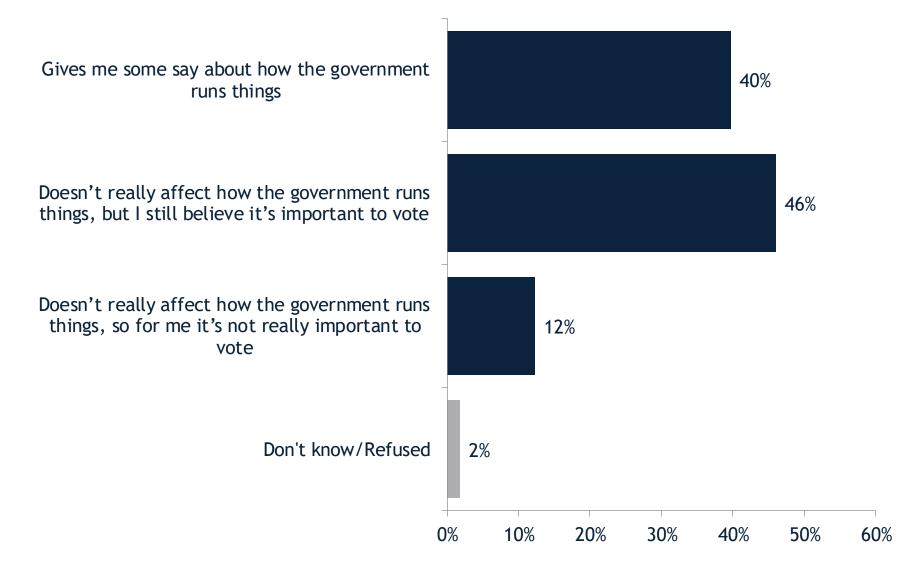


- Very likely
- Somewhat likely
- Somewhat unlikely
- Very unlikely
- Don't know/Refused

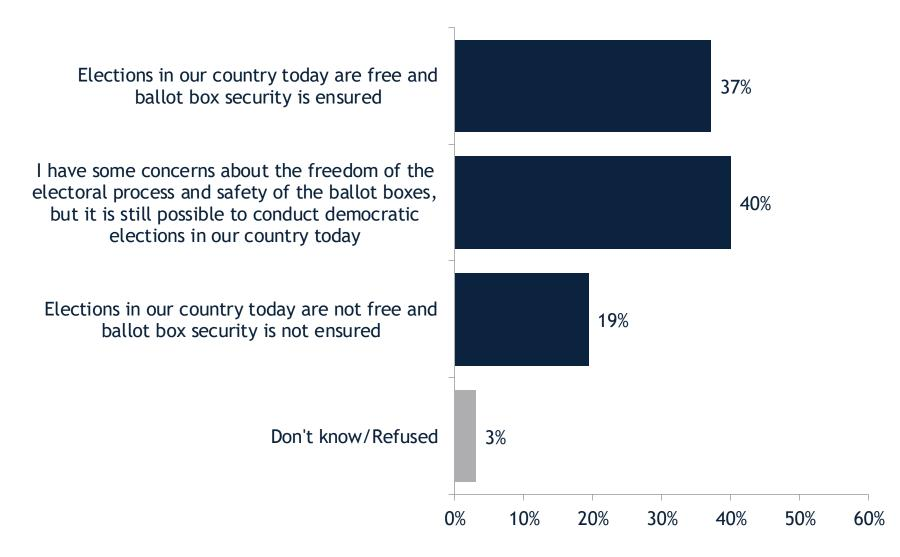
How likely or unlikely are ordinary people able to influence decisions made in our country?



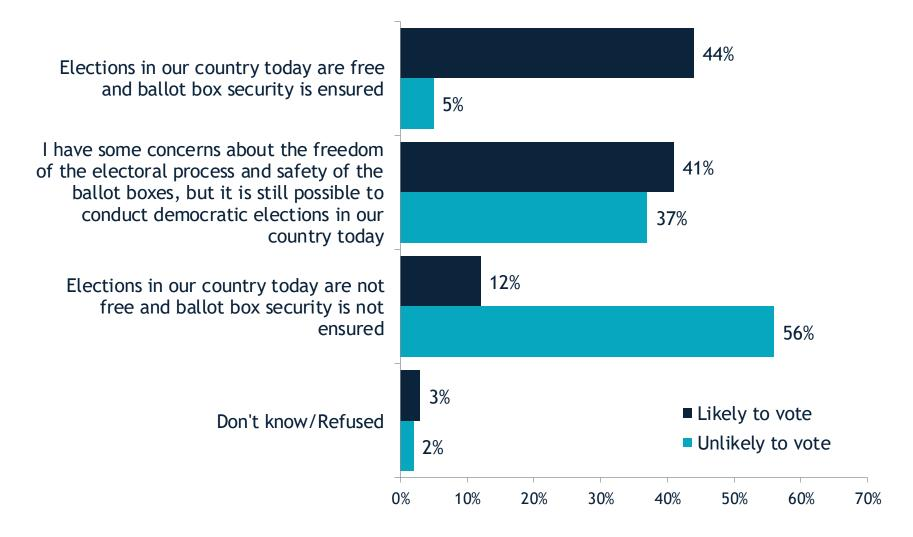
Which statement about voting comes closest to your opinion?



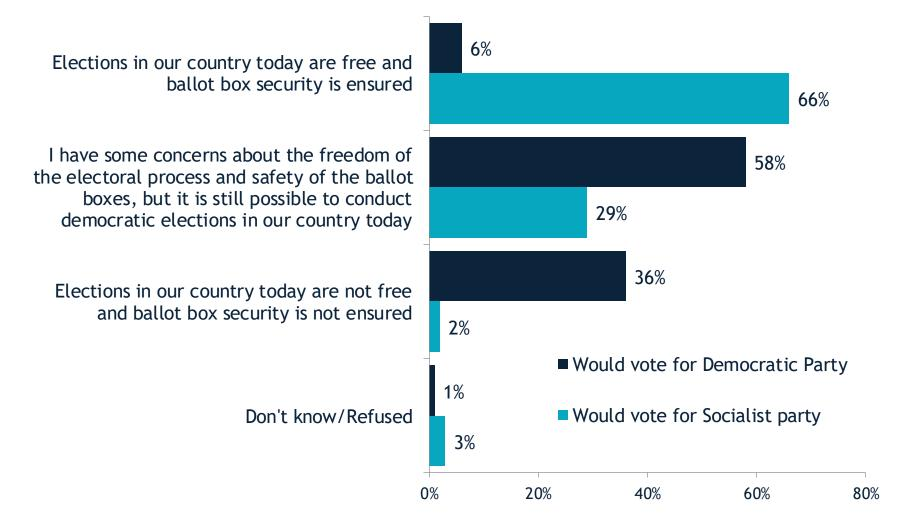
Some people are concerned about freedom of elections and ballot box security in our country. Which of the following statements comes closest to your personal opinion regarding this matter?



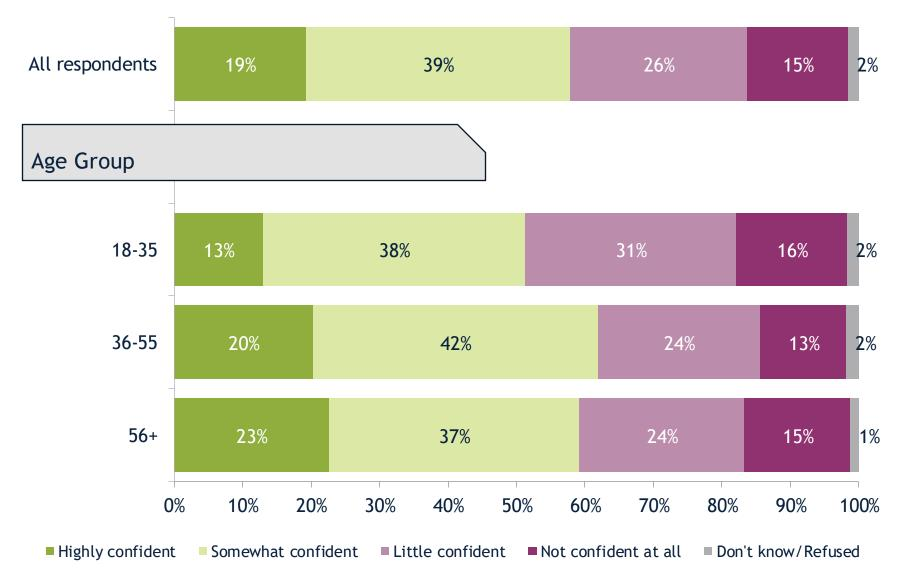
Some people are concerned about freedom of elections and ballot box security in our country. Which of the following statements comes closest to your personal opinion regarding this matter?



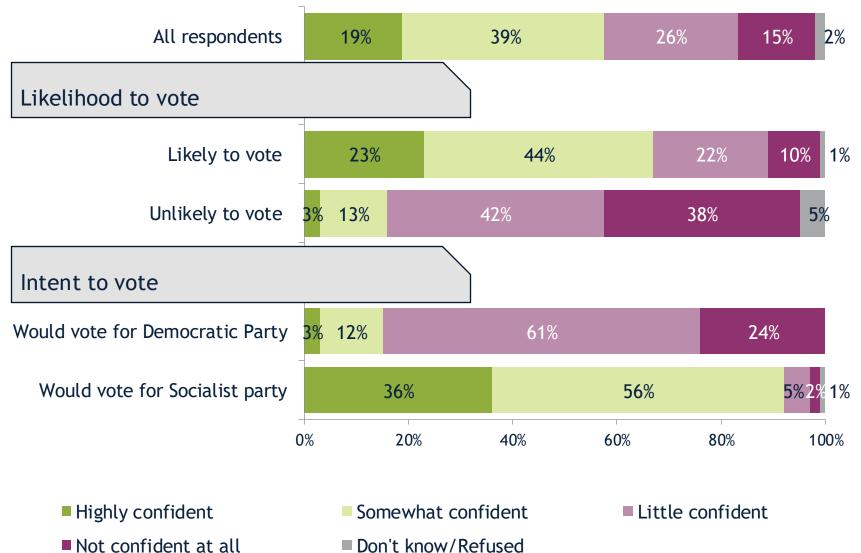
Some people are concerned about freedom of elections and ballot box security in our country. Which of the following statements comes closest to your personal opinion regarding this matter?



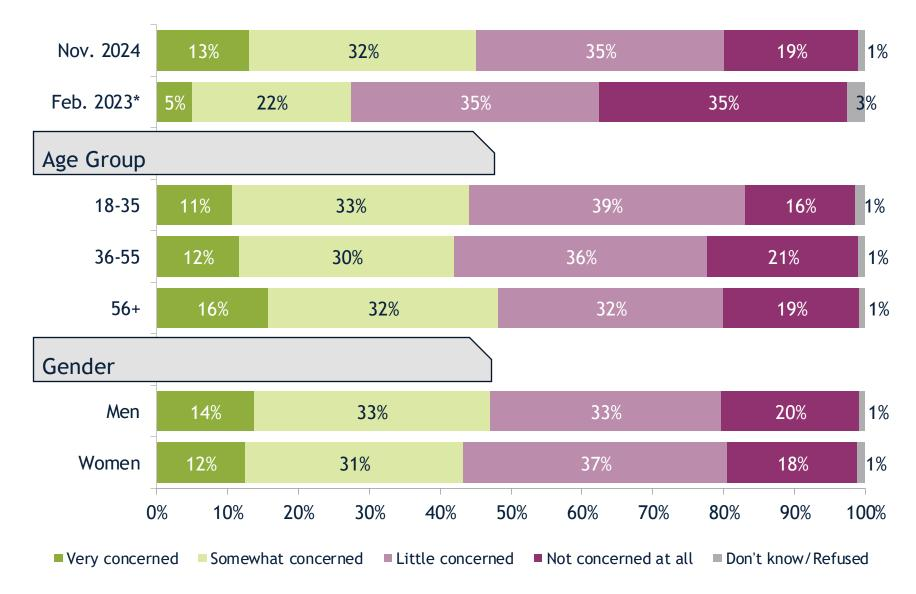
How confident, if at all, are you in the Central Election Commission's ability to organize and supervise elections?



How confident, if at all, are you in the Central Election Commission's ability to organize and supervise elections?

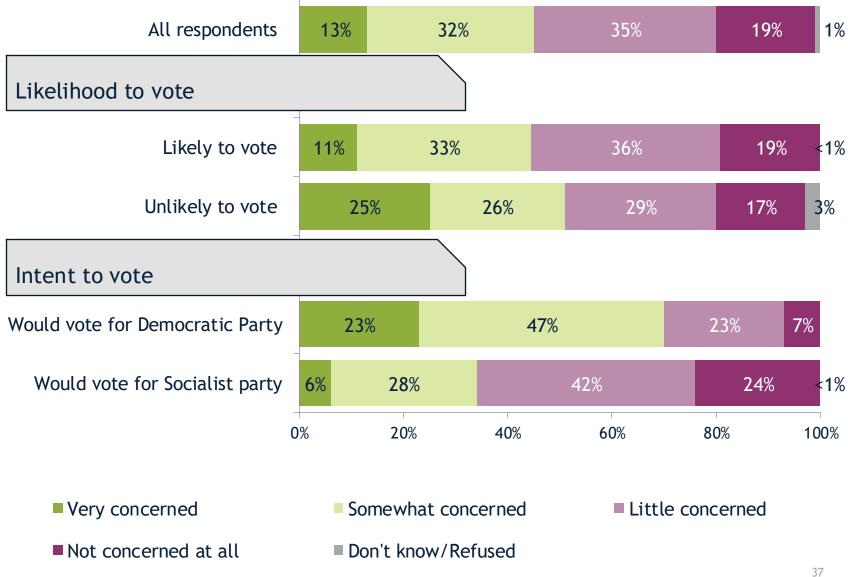


How concerned, if at all, are you about election-related violence?

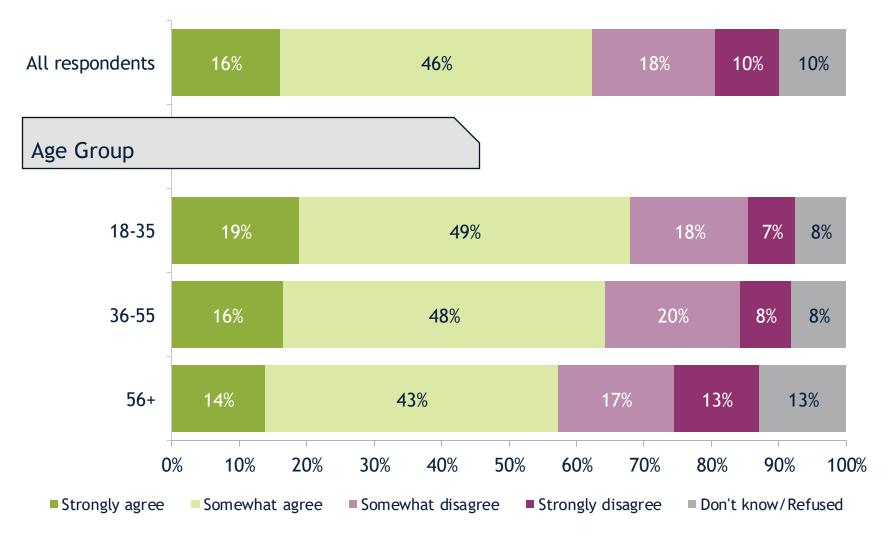


* In February 2023, this question was asked in the lead-up to municipal elections.

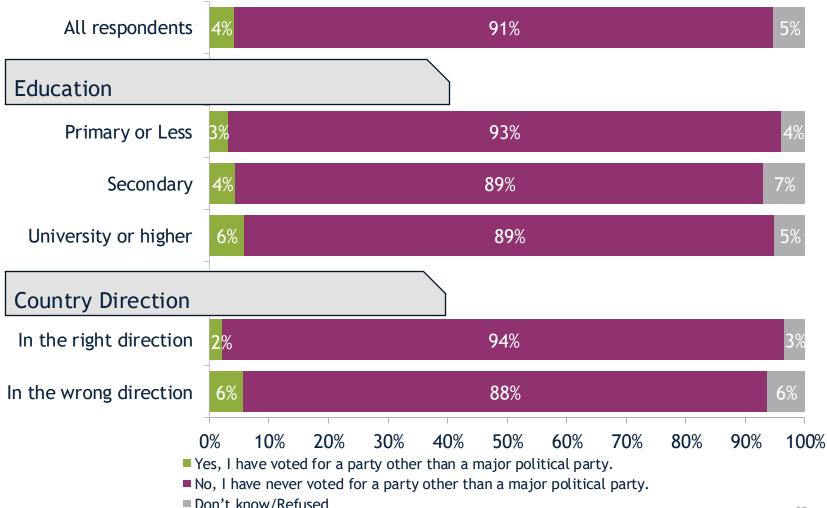
How concerned, if at all, are you about election-related violence?



Some people argue that the party choices in our country's politics are too limited and that new political forces should provide other alternatives in future elections. To what extent do you agree or disagree with this statement?

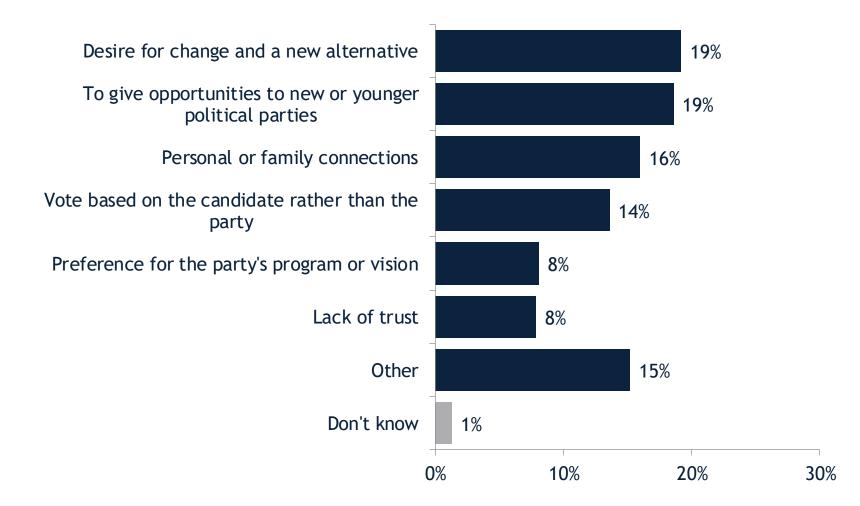


In recent past elections, have you ever voted for a party OTHER THAN a major political party? Major political parties include the Socialist Party of Albania, The Democratic Party of Albania, or the Socialist Party for Integration.

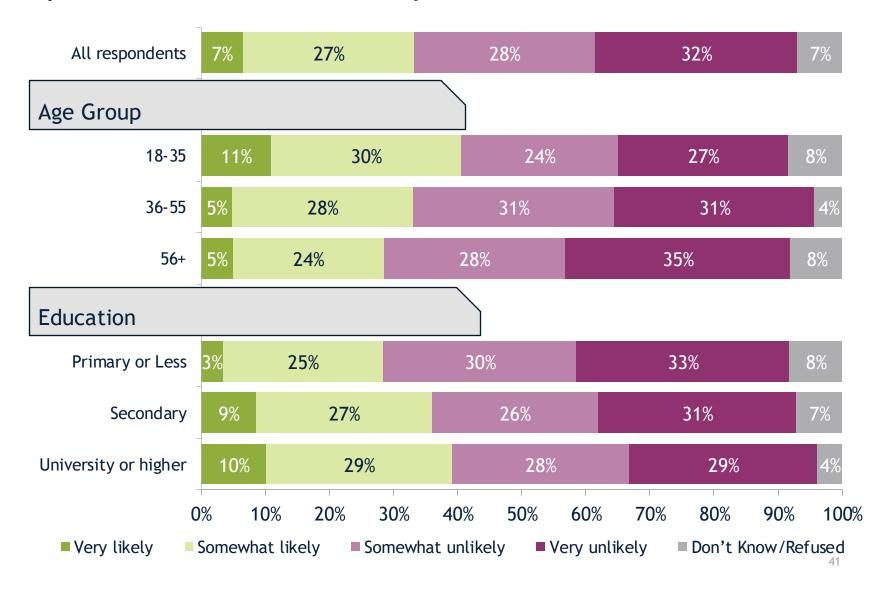


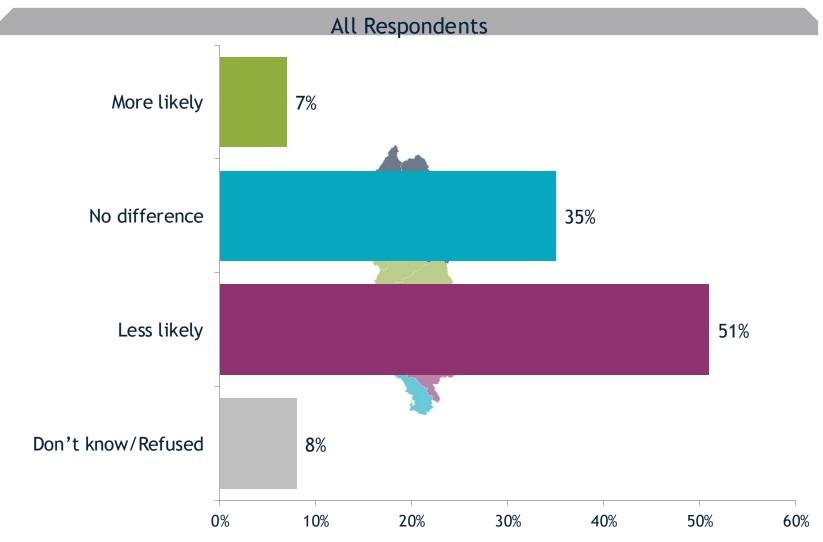
Could you tell me why you decided to vote for a party other than a major political party?

(Spontaneous response; Among those who have voted for a party other than a major political party, n=49)*

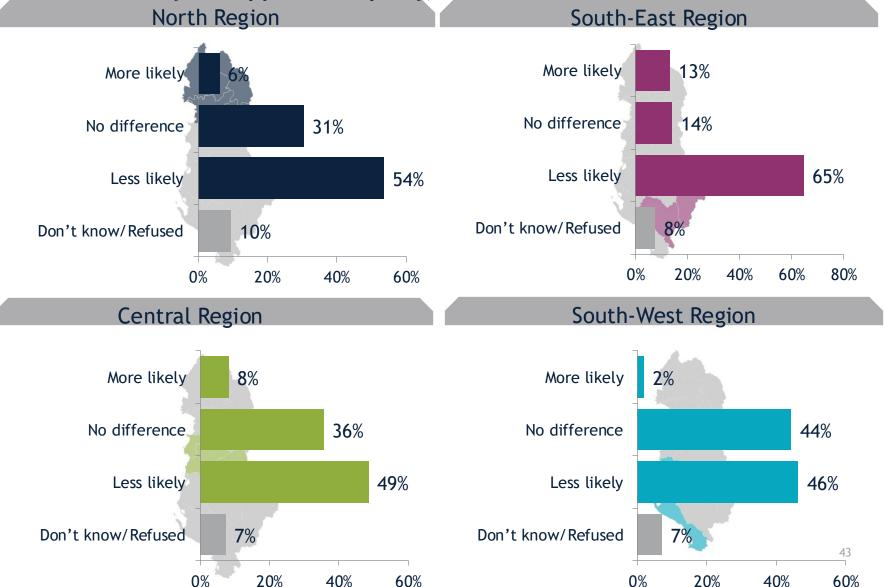


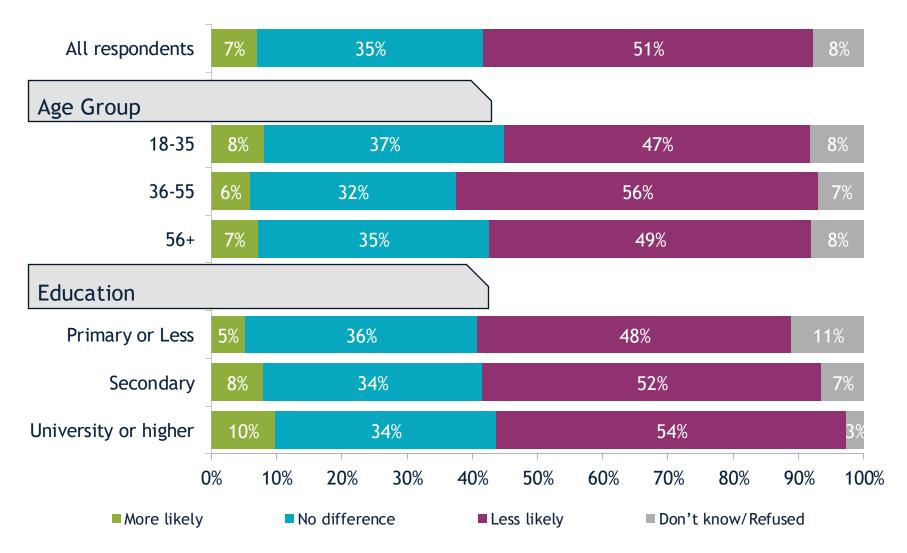
Some new political parties have been established in the past 6 months, or are in the process of being established. Please tell me how likely or unlikely you are to consider voting for one of these newly established parties in the 2025 Parliamentary election?

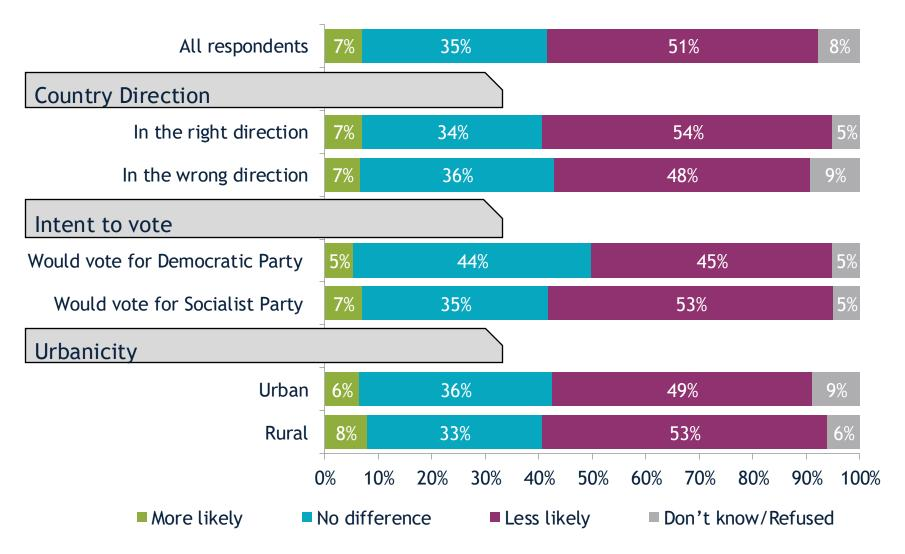




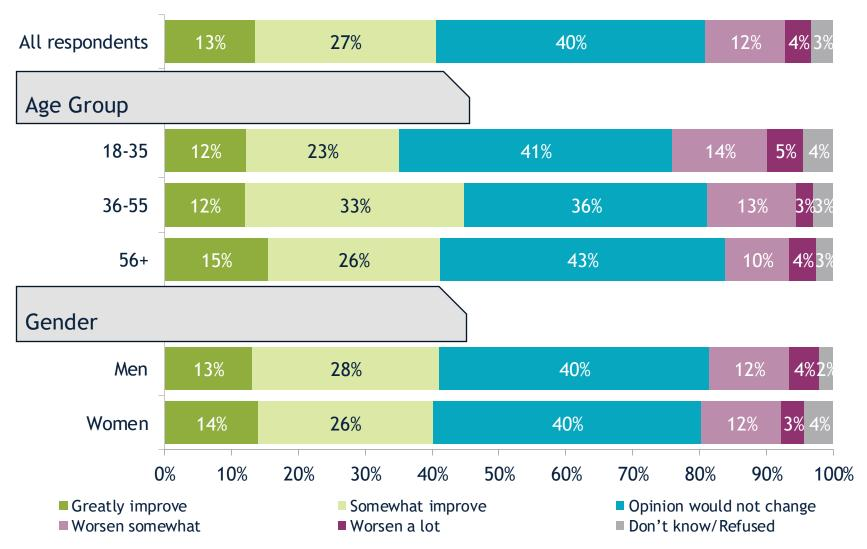
* Prior to this question respondents were read the following introduction "I'd now like to ask some questions about the Special Anti-Corruption Structure (SPAK)"



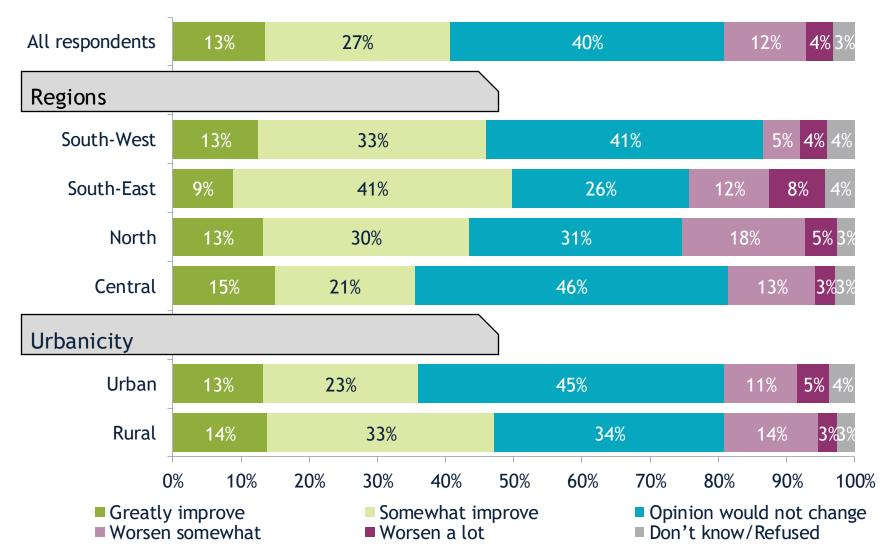




If the Special Anti-Corruption Structure (SPAK) were to investigate a politician that you have supported in the past, how would it change your opinion of SPAK, if at all?

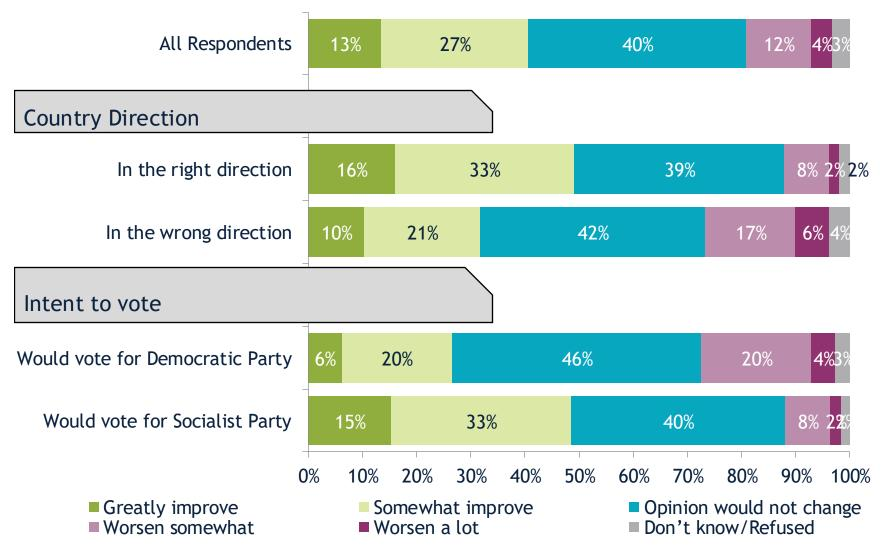


If the Special Anti-Corruption Structure (SPAK) were to investigate a politician that you have supported in the past, how would it change your opinion of SPAK, if at all?



47

If the Special Anti-Corruption Structure (SPAK) were to investigate a politician that you have supported in the past, how would it change your opinion of SPAK, if at all?

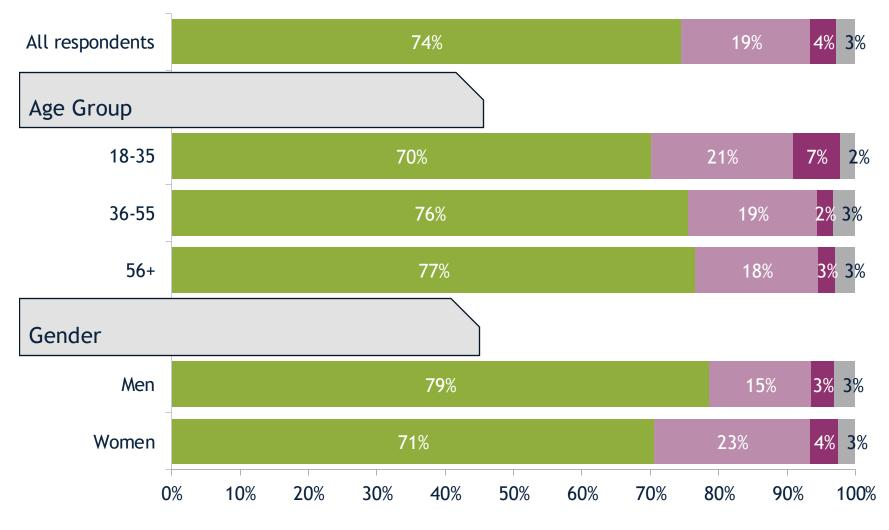


Elections—Campaigning



A PROJECT OF THE INTERNATIONAL REPUBLICAN INSTITUTE

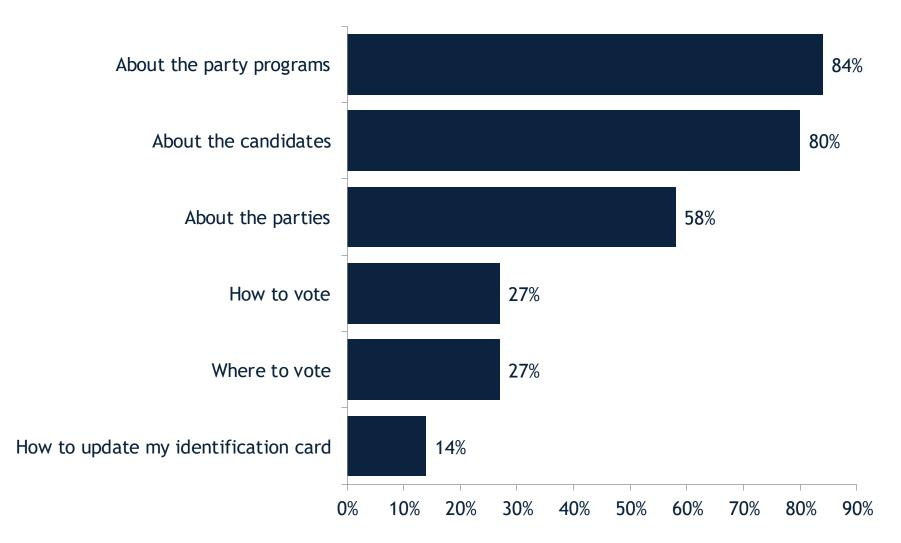
Thinking about the 2025 Parliamentary election, would you say that you have enough information or need more information on how to vote?



■ Have enough information ■ Need some more information ■ Need much more information ■ Don't know/Refused

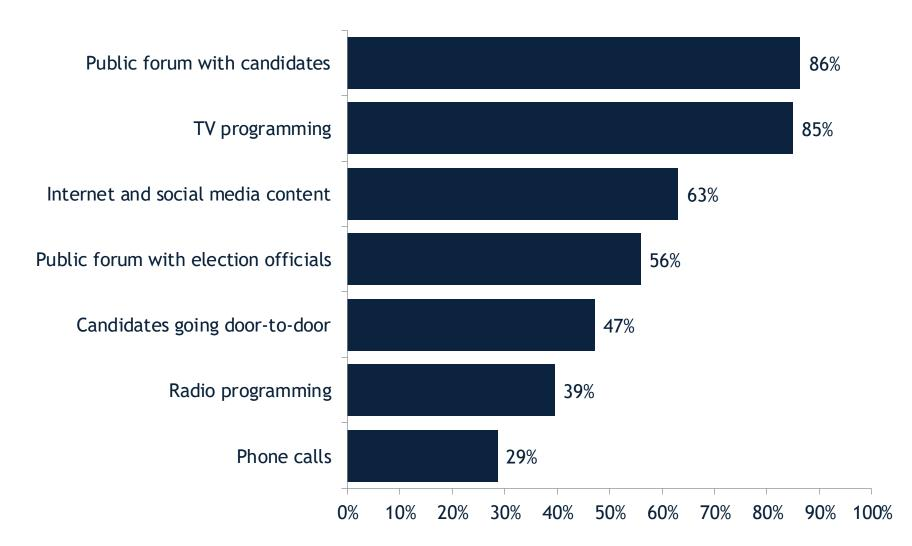
What type of additional information would you need? For each item, please tell if you need it.

(Only 'need' responses displayed; among those who need additional information on how to vote, n=272)



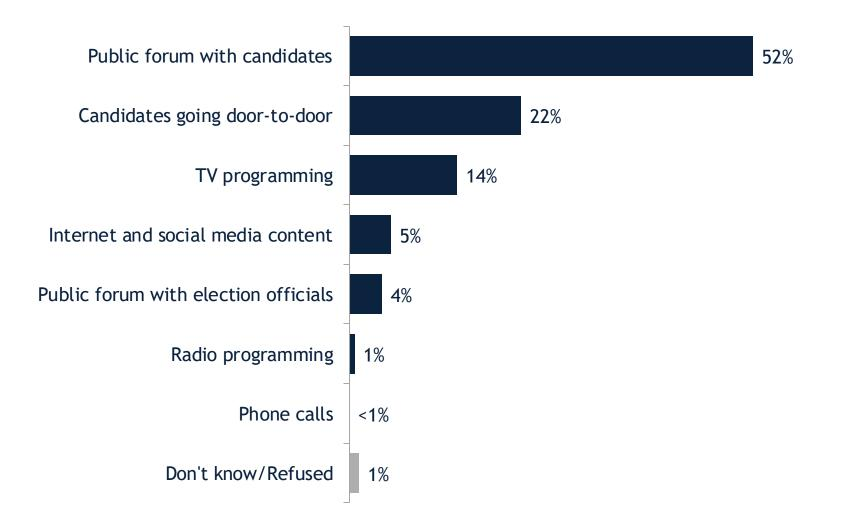
In what formats would you like additional information?

(Only 'useful' responses displayed; among those who need additional information on how to vote, n=272)

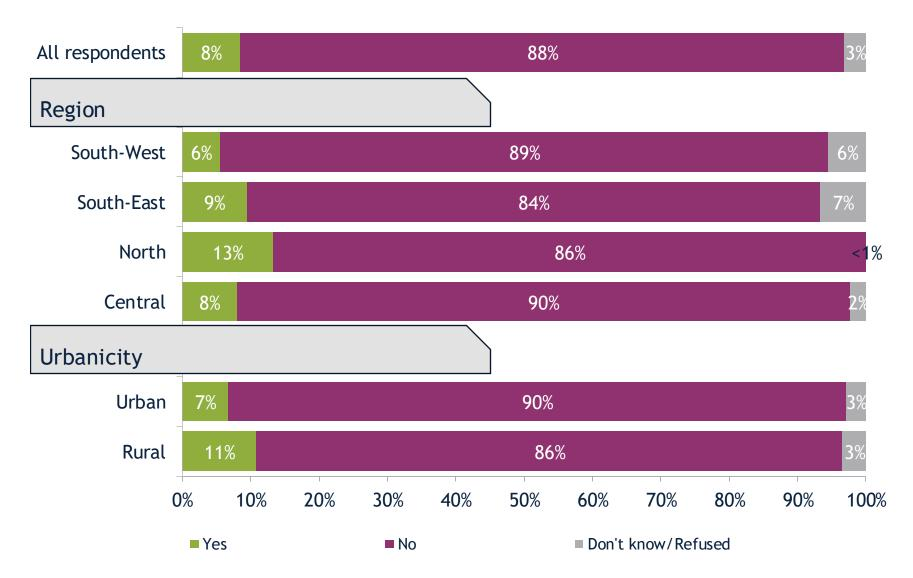


And which of these would be the most useful, if you had to choose just one?

(Among those who rated more than one format as useful to receive additional information, n=258)

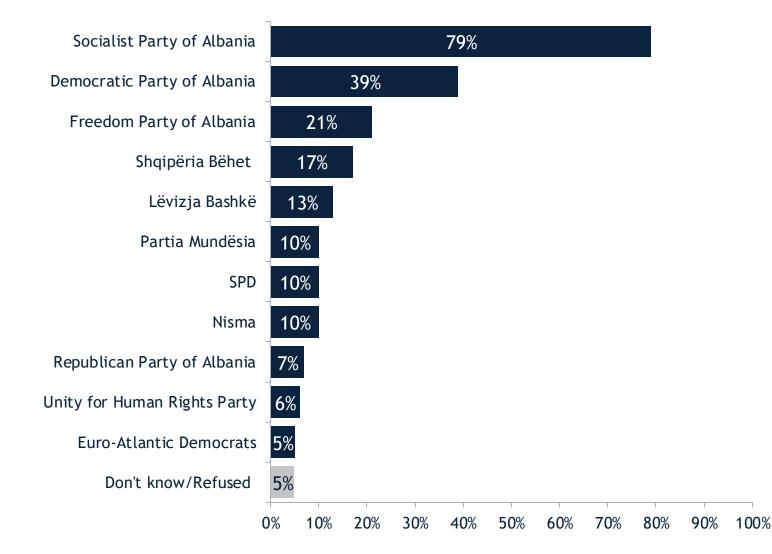


Have you seen any political party activists working in your area in the last 12 months?



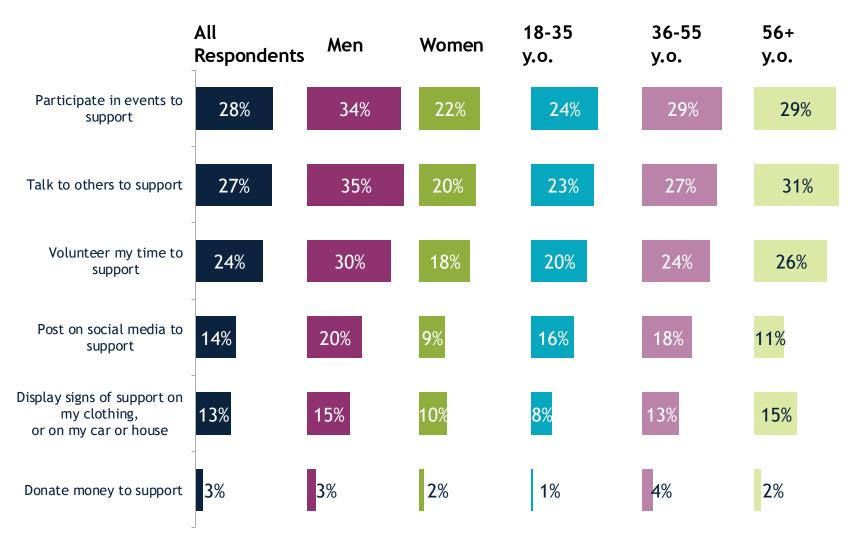
Which political parties did the activists in your area represent?





Would you be willing to engage in any of the following support activities for a political party or political movement you support?

(Only 'yes' responses are shown)

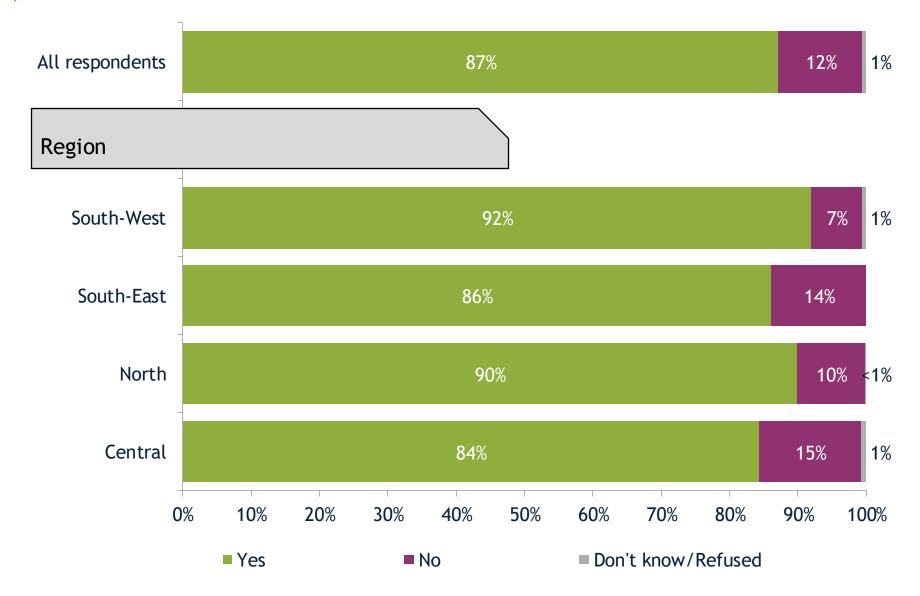


Elections—Past



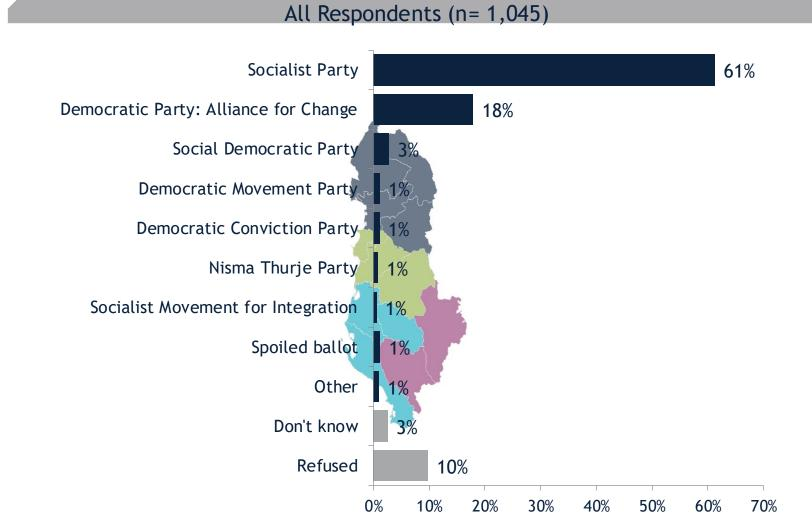
A PROJECT OF THE INTERNATIONAL REPUBLICAN INSTITUTE

Did you vote in the 2021 Parliamentary elections?



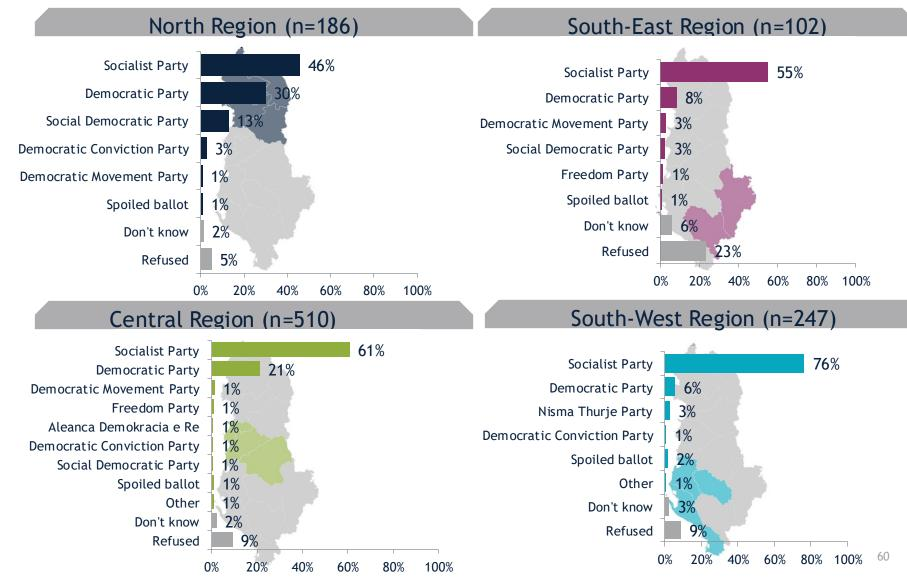
For which party or independent candidate did you vote in the 2021 Parliamentary elections?

(Spontaneous response; among those who voted in the 2021 parliamentary elections)



For which party or independent candidate did you vote in the 2021 Parliamentary elections?

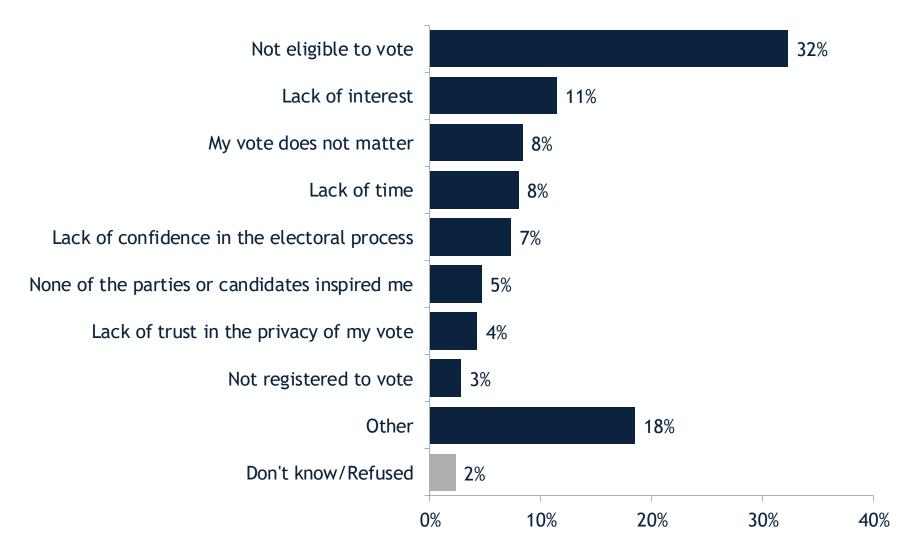
(Spontaneous response; among those who voted in the 2021 parliamentary elections)



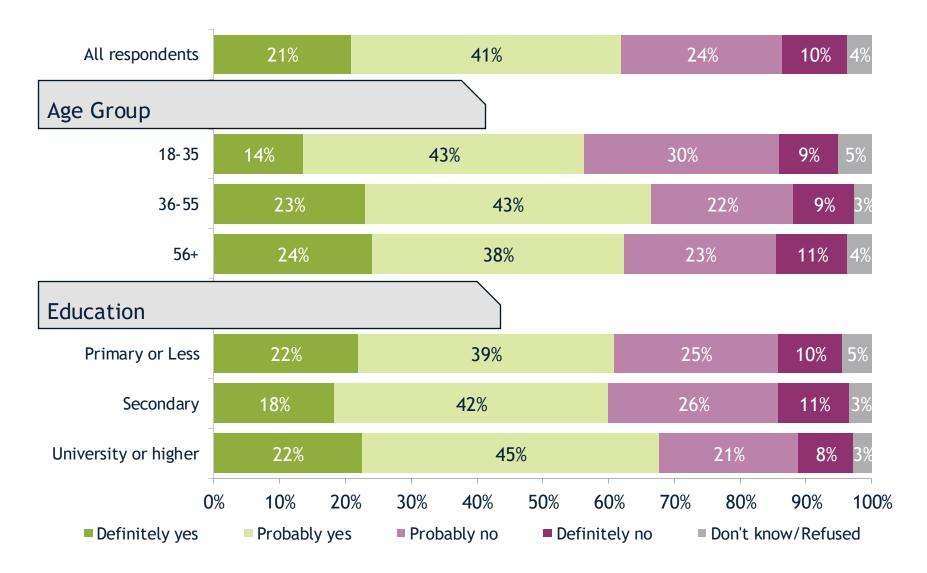
*Responses receiving <1% are collapsed into Other

What is the primary reason you did not vote in the 2021 Parliamentary elections?

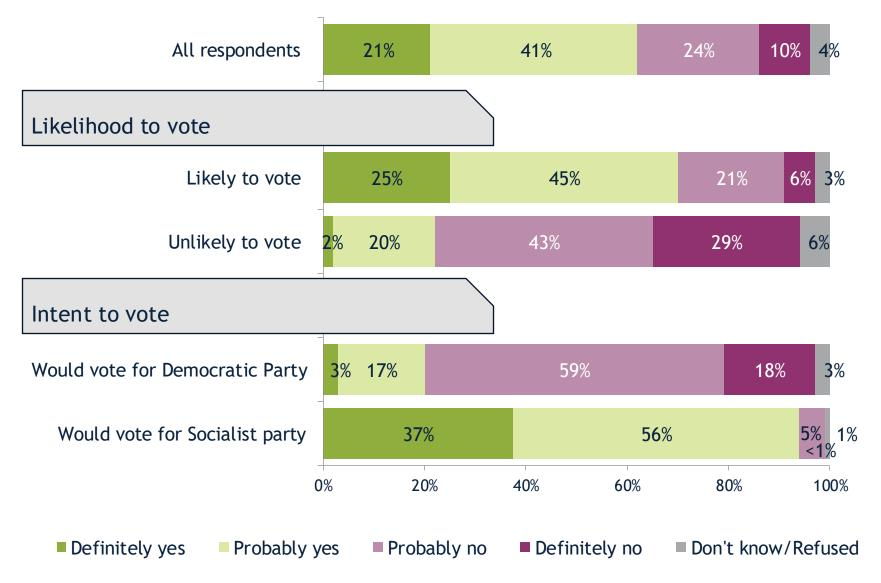
(Spontaneous response; among those who have note voted in the 2021 parliamentary elections, n=148)



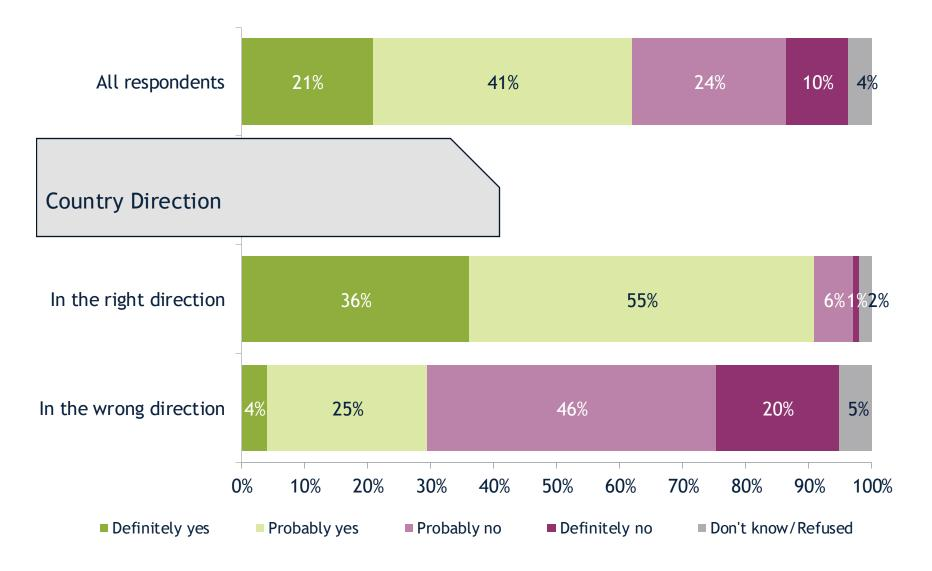
In your opinion, do the declared official election results reflect the will of the people?



In your opinion, do the declared official election results reflect the will of the people?



In your opinion, do the declared official election results reflect the will of the people?



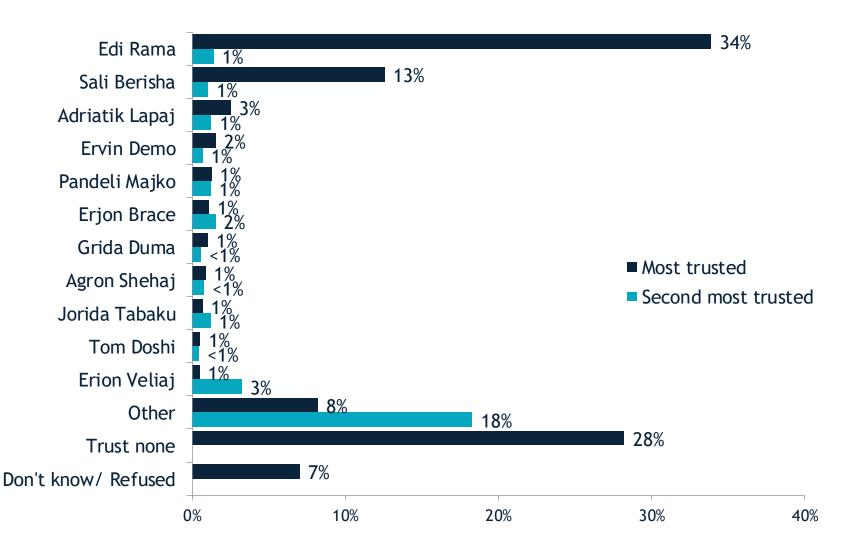
Ratings of Parties, Government, Personalities, and Institutions



A PROJECT OF THE INTERNATIONAL REPUBLICAN INSTITUTE

Which politician or public person do you trust the most? And the second most?

(Spontaneous response)



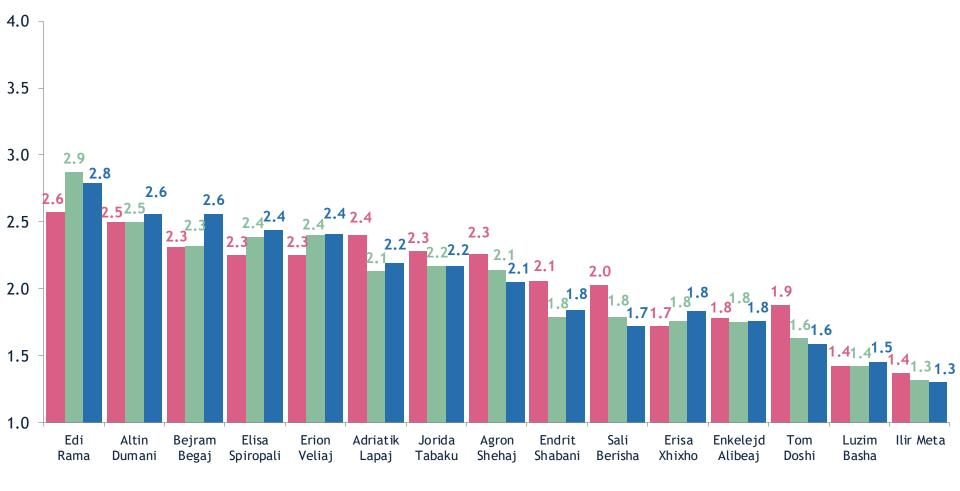
Erio Elisa S Altin Bajrar Jorida Adriati Agron Sali Enkelejd To Endrit Erisa Lulzin

Edi Rama		40%				20% 12%				5 % ·	< <mark>1% 2</mark> %
Erion Veliaj	10	10% 47					18%	18%		, <	1% 3%
Elisa Spiropali	1(0%		38%			20%		24%		2% 5%
Altin Dumani		16%		29 %		16%		19%		0%	9%
Bajram Begaj	92	%		36%		16%		20%		12% 8%	
Jorida Tabaku	8 %	6	29 %		25%		28		8%	% 4%	
Adriatik Lapaj	1()%	25%		17%	,)	26	%	1	5%	7%
Agron Shehaj	8%	/ D	24%		22%		2	28%		13%	6%
Sali Berisha		15%	10%	15%				57%		<	: 1% 3%
kelejd Alibeaj	<mark>2%</mark>	18 %		25%			4	2%		7%	5%
Tom Doshi	<mark>3%</mark>	16 %		21%			49	%		4%	6%
Endrit Shabani	<mark>2%</mark>	12%	17%		22%			38%			9%
Erisa Xhixho	<mark>2%</mark>	12%	21	%		30%			26%		10%
Lulzim Basha	1 <mark>% 8</mark>	8%	20%				66%)		<	1% 3%
Ilir Meta <	1%6	<mark>%</mark> 1	8%				72%			<	: <mark>1%</mark> 3%
(0%	10%	20%	30%	40%	50%	60%	70%	80%	90%	100%
Highly favorable		newhat orable	Some unfav	ewhat vorable	■ Highl unfa	y vorable		not hea is perso		Don't k Refuse	

(Among those who gave a favorable or unfavorable rating of each individual)

Edi Rama (n=1,175)		41%				21	21% 12%			27%		
Erion Veliaj (n=1,153)	10%	10%		44%			19%		28%			
Elisa Spiropali (n=1,109)	11%	11%			41%			%	26%			
Altin Dumani (n=975)	2	20%			36%		20%		24%			
Bajram Begaj (n=964)	11%	11%		44%			20%		25%			
Jorida Tabaku (n=1,076)	9 %	9% 33		%		28%			31%			
Adriatik Lapaj (n=938)	13%	6		31%		22%			34%			
Agron Shehaj (n=972)	9%		29 %			27%			35%			
Sali Berisha (n= 1,161)	16	% 10%		162	%			59%				
Enkelejd Alibeaj (n=1,051)	<mark>2%</mark>	2 <mark>% 2</mark> 1%			29%			48%				
Tom Doshi (n=1,072)	3%	18 %		24%	/ 0			55%	,)			
Endrit Shabani (n=640)	3%	<mark>3%</mark> 23%		32%		%				42%		
Erisa Xhixho (n=770)	<mark>2%</mark>	19%		32%				4	46%			
Lulzim Basha (n=1,154)	1 <mark>% 9</mark> %		21%			69		6 9 %	%			
llir Meta (n=1,159)	1 <mark>% 6%</mark>	18	%		·		75%					
(0 % 1	10%	20%	30%	40%	50%	60%	70%	80%	90%	100%	
Highly favorable	Somewhat favorable				Somewhat unfavorable			Highly unfavorable				

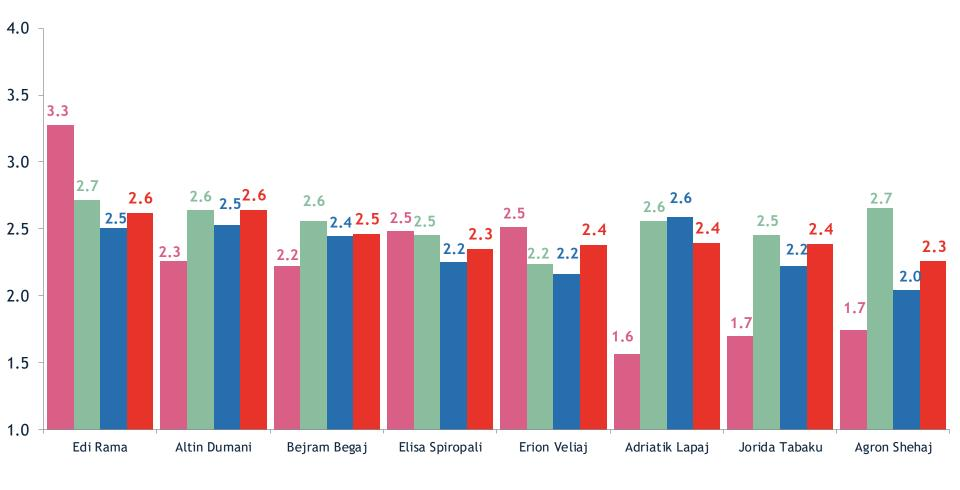
(Average favorability; among those who gave a favorable or unfavorable rating of each individual)



■ 18-35 y.o ■ 36-55 y.o ■ 56+ y.o

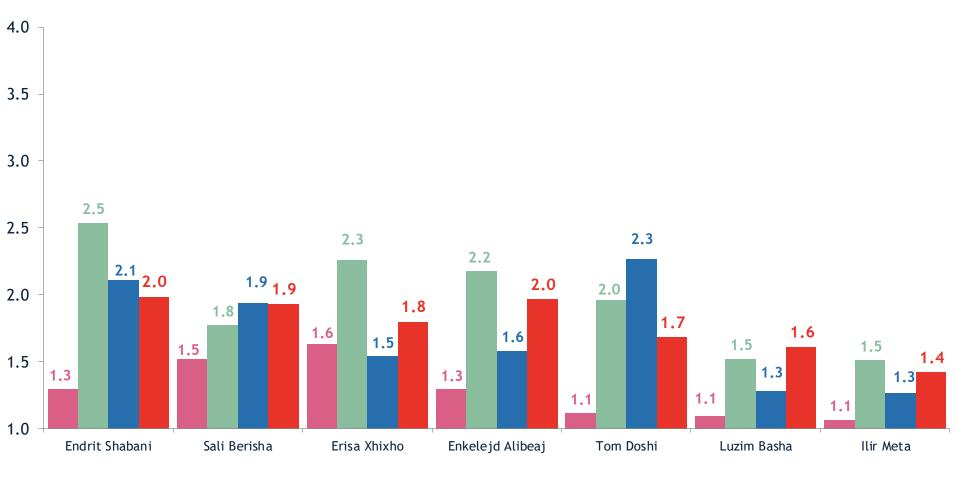
Response scale: 1=Highly unfavorable; 2=Somewhat unfavorable; 3=Somewhat favorable; 4=Highly favorable Base ranges for disaggregate groups are: 18-35 y.o. (n=162-319), 36-55 y.o. (209-362), 56+ y.o. (269-494)

(Average favorability; among those who gave a favorable or unfavorable rating of each individual)



South-West South-East North Central

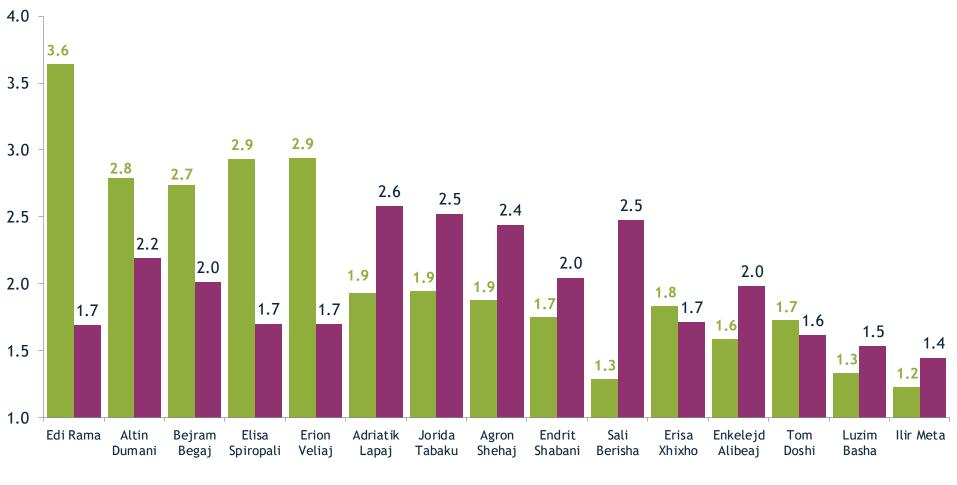
(Average favorability; among those who gave a favorable or unfavorable rating of each individual)



South-West South-East North Central

Response scale: 1=Highly unfavorable; 2=Somewhat unfavorable; 3=Somewhat favorable; 4=Highly favorable Base ranges for disaggregate groups are: *South-West* (n=177-265), *South-East* (74-115), *North* (101-202), *Central* (284-593)

(Average favorability; among those who gave a favorable or unfavorable rating of each individual)



In the right direction

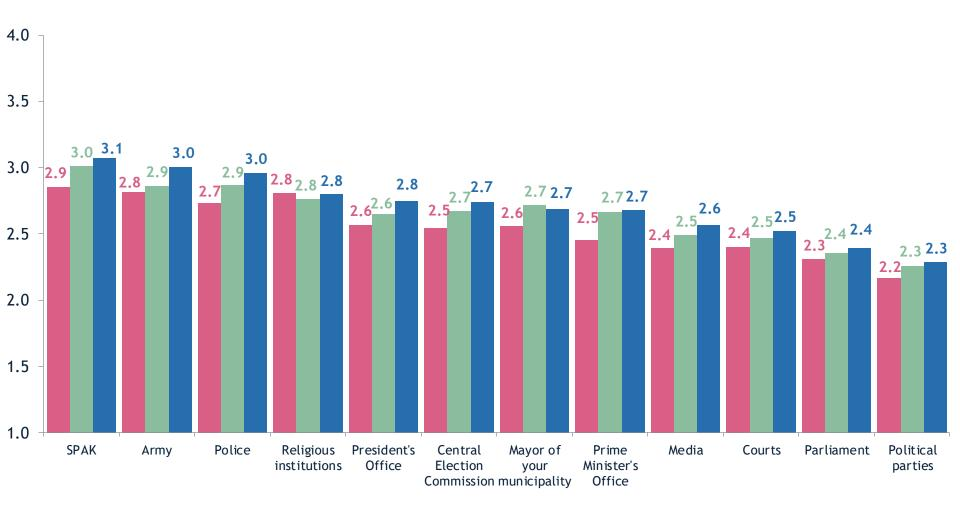
In the wrong direction

To what extent do you trust or distrust each of the following institutions?

SPAK	2	∩0⁄		46%				15% 8% 1%		
SPAK		30%		40%				15	/0 0	/0 1/0
Police	21%				54%			13% 10%		% 1%
Army	21%		5					12%	12% 9% 6%	
Religious institutions	21%	21%		49 %			15%		13%	1%
Mayor of your municipality	20%	0%		43%			17%		18%	2%
President's Office	16%		47%				21%		14%	3%
Central Electoral Commission	20%		40%				24%		15%	1%
Prime Minister's Office	23%		36%			19%		21%	1%	
Media	11%		45%			27%			17%	<1%
Courts	10%		44%			25%			19 %	1%
Parliament	10%		39 %			28%			23%	
Political parties	10%	30)%		35%			25%		1%
C	0% 10%	20%	30%	40%	50%	60%	70%	80%	90%	100%
Trust a great deal	Somewhat trust			Somewhat distrust		Distrust a great deal			Don't know/ Refused	

To what extent do you trust or distrust each of the following institutions?

(Average trust; among those who gave a trust or distrust rating of each entity)



■ 18-35 y.o ■ 36-55 y.o ■ 56+ y.o

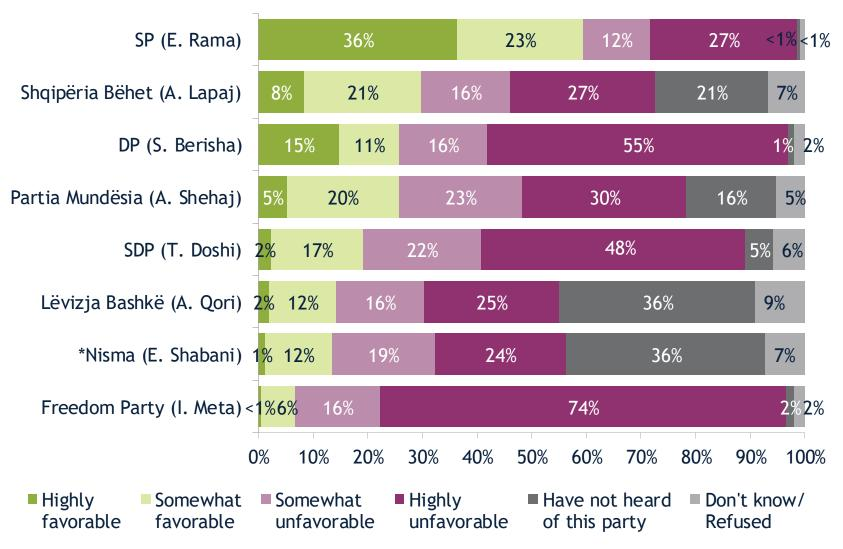
Response scale: 1=Distrust a great deal; 2=Somewhat distrust; 3=Somewhat trust; 4=Trust a great deal Base ranges for disaggregate groups are: 18-35 y.o (n=316-329), 36-55 y.o (354-371), 56+ y.o (453-497)

To what extent do you trust or distrust each of the following institutions?

(Average trust; among those who gave a trust or distrust rating of each entity)



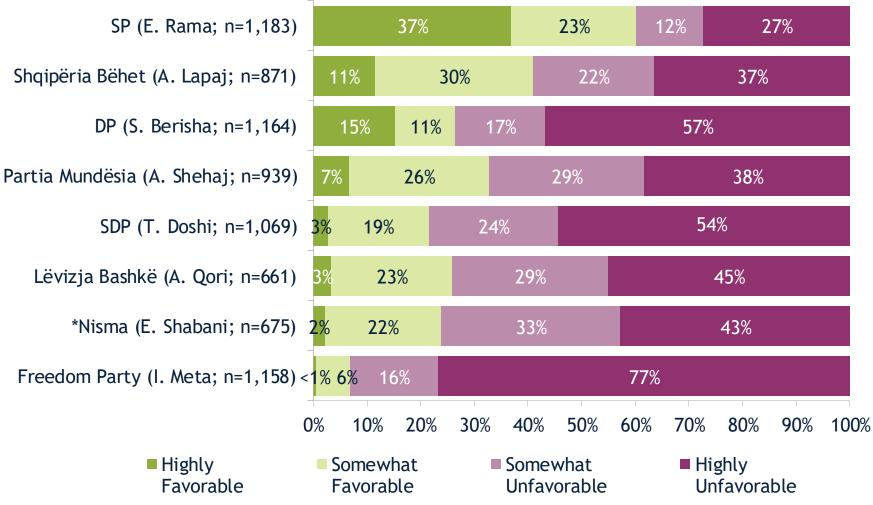
For each, please tell me if you have a highly favorable, somewhat favorable, somewhat unfavorable or highly unfavorable opinion of this party. If you have not heard of this party please tell me.



*Full text: Nisma Thurje who recently changed their name to Nisma

For each, please tell me if you have a highly favorable, somewhat favorable, somewhat unfavorable or highly unfavorable opinion of this party. If you have not heard of this party please tell me.

(Among those who gave a favorable or unfavorable rating of each party)



*Full text: Nisma Thurje who recently changed their name to Nisma

For each, please tell me if you have a highly favorable, somewhat favorable, somewhat unfavorable or highly unfavorable opinion of this party. If you have not heard of this party, please tell me.

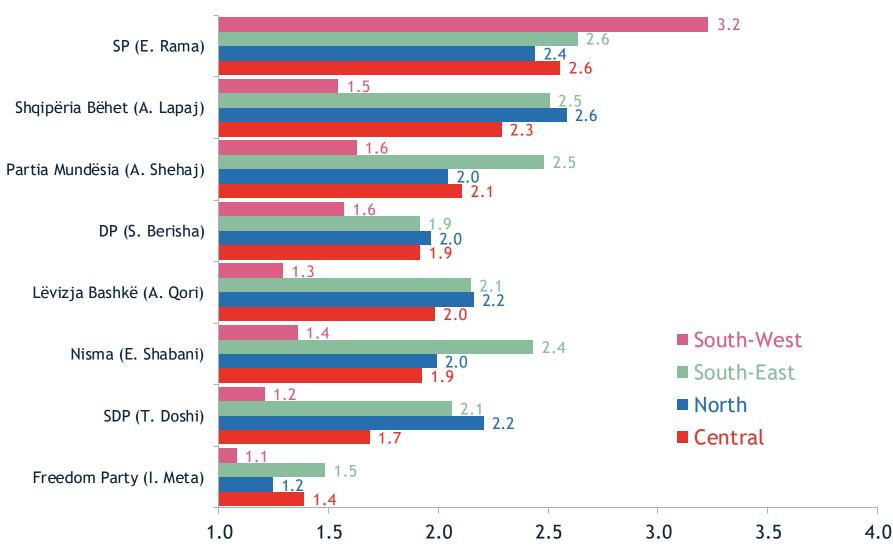
(Average favorability; among those who gave a favorable or unfavorable rating of each party)



Response scale: 1=Highly unfavorable; 2=Somewhat unfavorable; 3=Somewhat favorable; 4=Highly favorable Base ranges for disaggregate groups are: 18-35 y.o (n=175-323), 36-55 y.o (210-368), 56+ y.o (270-492)

For each, please tell me if you have a highly favorable, somewhat favorable, somewhat unfavorable or highly unfavorable opinion of this party. If you have not heard of this party, please tell me.

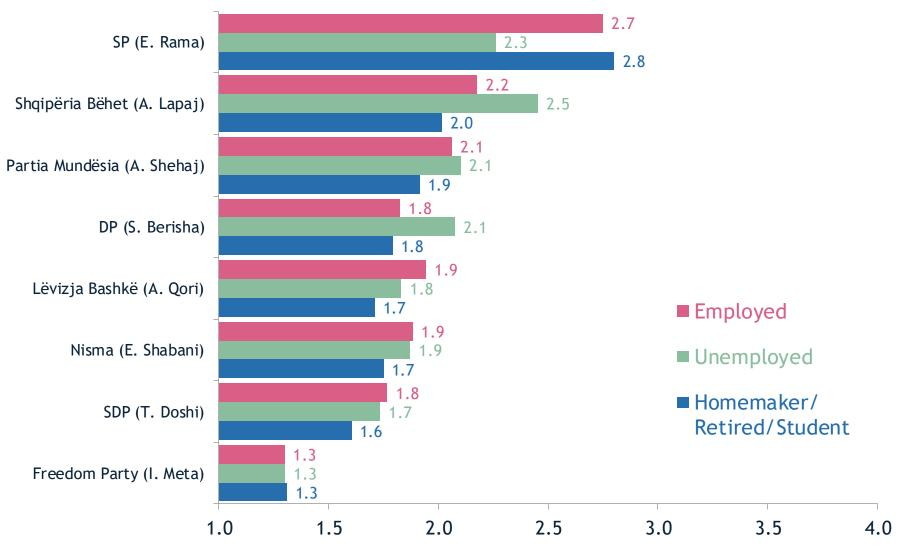
(Average favorability; among those who gave a favorable or unfavorable rating of each party)



Response scale: 1=Highly unfavorable; 2=Somewhat unfavorable; 3=Somewhat favorable; 4=Highly favorable Base ranges for disaggregate groups are: *South-West* (n=183-267), *South-East* (68-118), *North* (111-202), *Central* (284-596)

For each, please tell me if you have a highly favorable, somewhat favorable, somewhat unfavorable or highly unfavorable opinion of this party. If you have not heard of this party, please tell me.

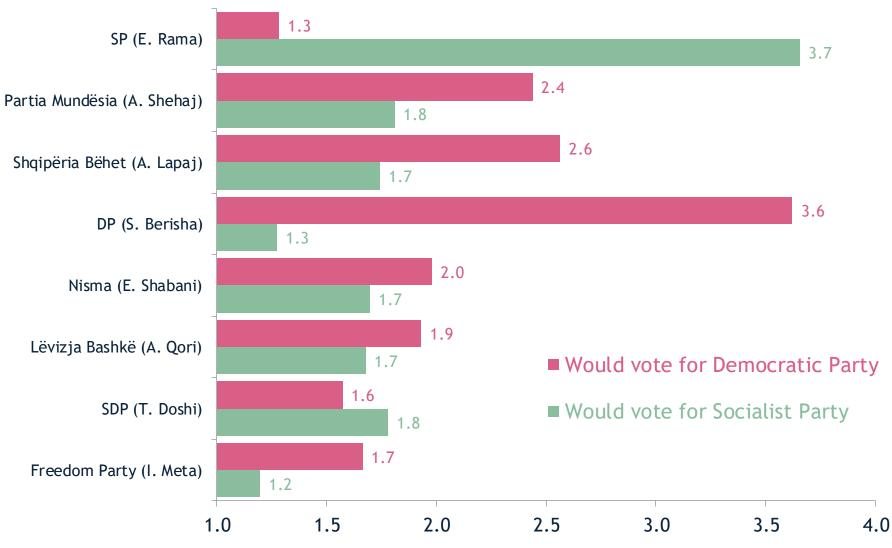
(Average favorability; among those who gave a favorable or unfavorable rating of each party)



Response scale: 1=Highly unfavorable; 2=Somewhat unfavorable; 3=Somewhat favorable; 4=Highly favorable Base ranges for disaggregate groups are: *Employed* (n=309-537), *Unemployed* (111-177), *Homemaker/Retired/Student* (237-469)

For each, please tell me if you have a highly favorable, somewhat favorable, somewhat unfavorable or highly unfavorable opinion of this party. If you have not heard of this party, please tell me.

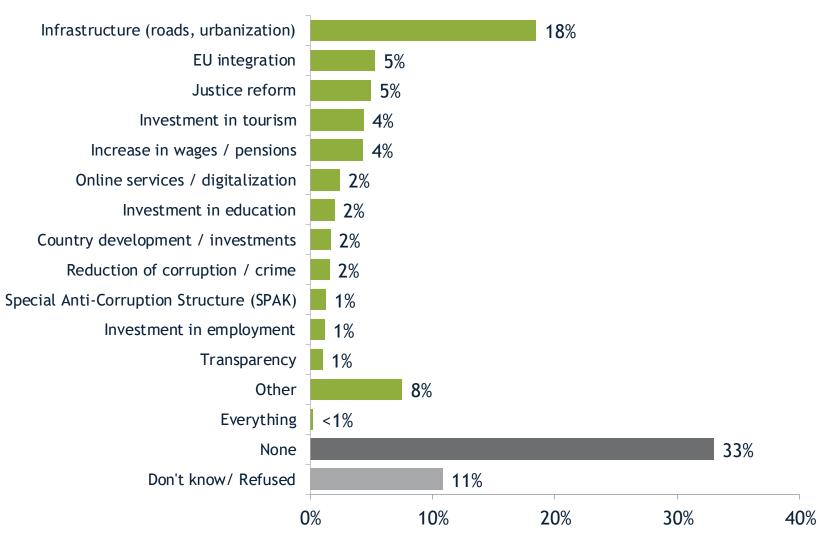
(Average favorability; among those who gave a favorable or unfavorable rating of each party)



Response scale: 1=Highly unfavorable; 2=Somewhat unfavorable; 3=Somewhat favorable; 4=Highly favorable Base ranges for disaggregate groups are: *Would vote for Democratic Party* (n=114-211), *Would vote for Socialist Party* (327-579)

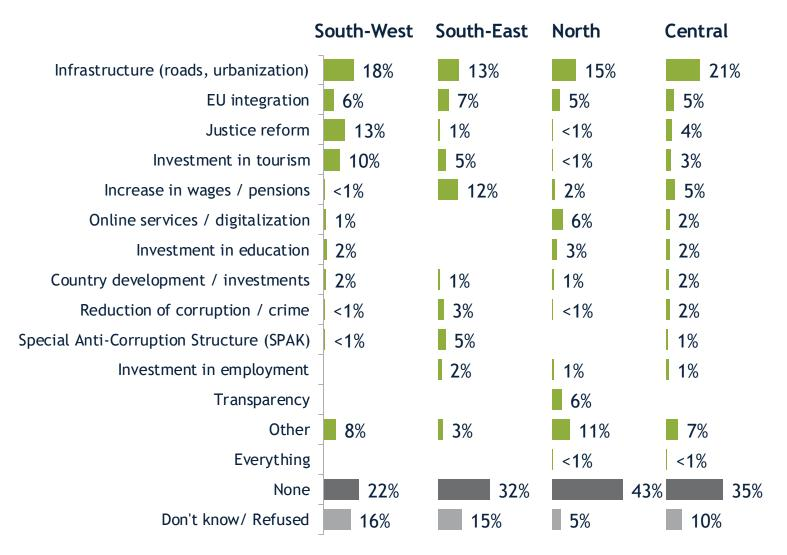
What is the most important accomplishment of the current national government?

(Spontaneous response)



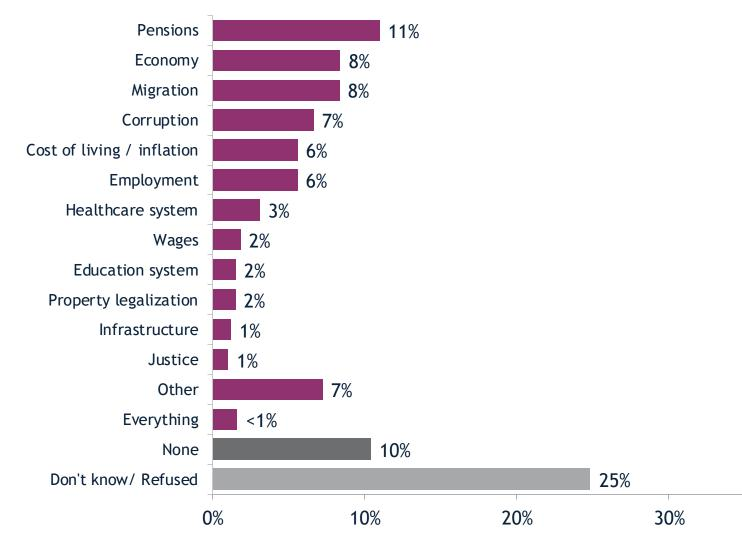
What is the most important accomplishment of the current national government?

(Spontaneous response)



What is the most important failure of the current national government?

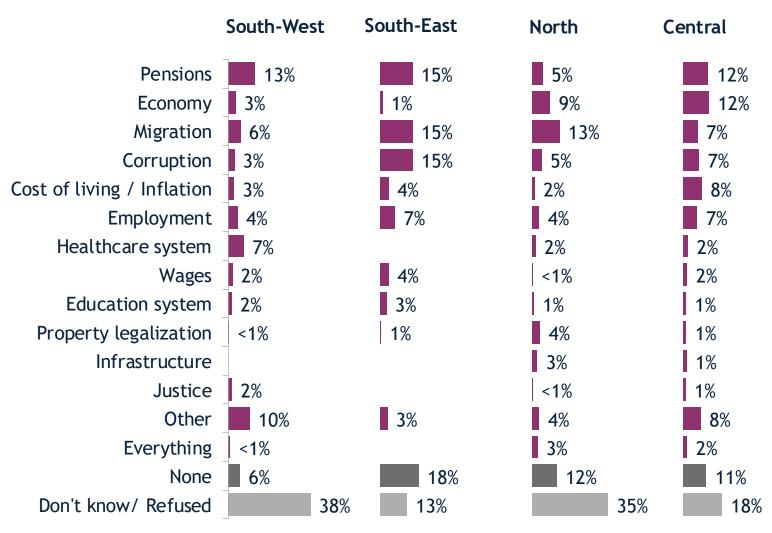
(Spontaneous response)



40%

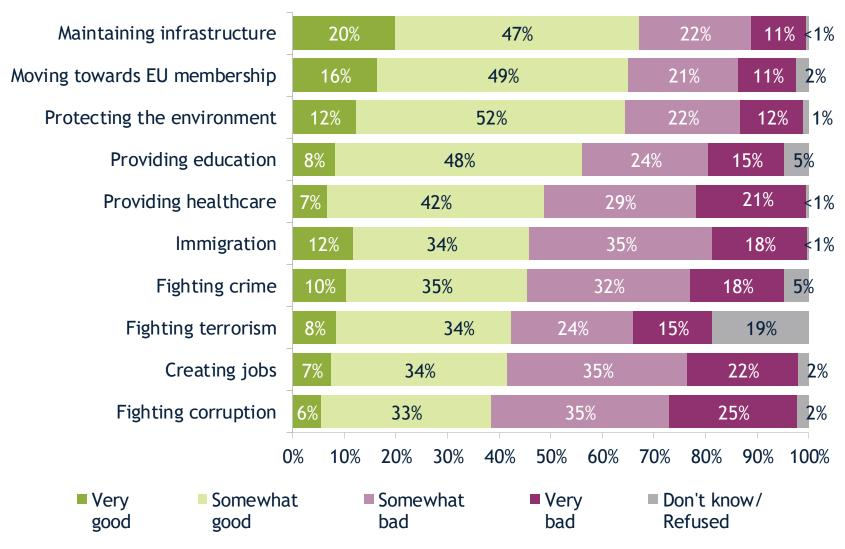
What is the most important failure of the current national government?

(Spontaneous response)

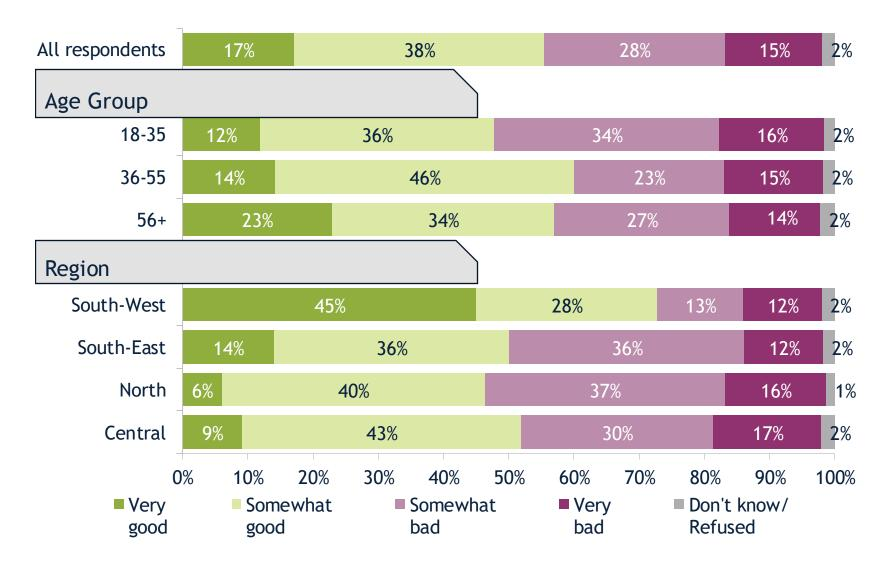


*Responses receiving <1% are collapsed into Other

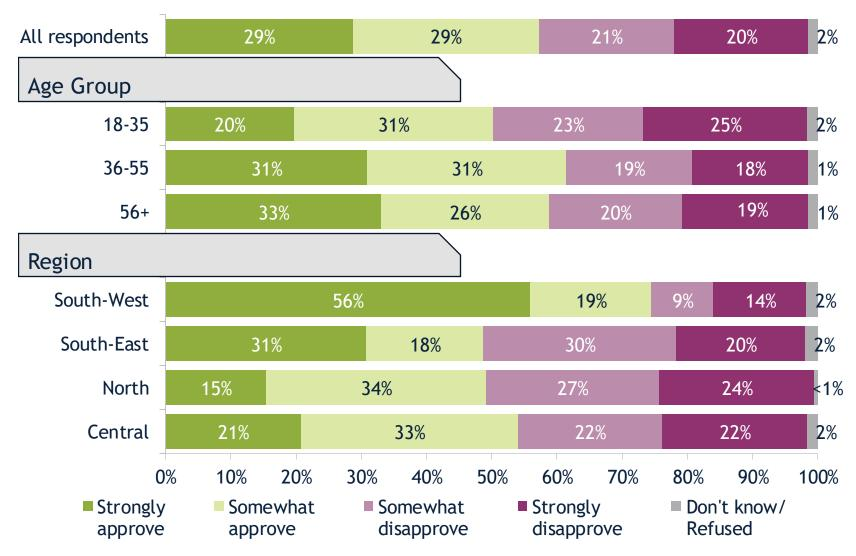
For the following issues, is the national government doing a very good, somewhat good, somewhat bad or very bad job?



How would you rate the performance of the national government?



Do you approve or disapprove of the Edi Rama government?

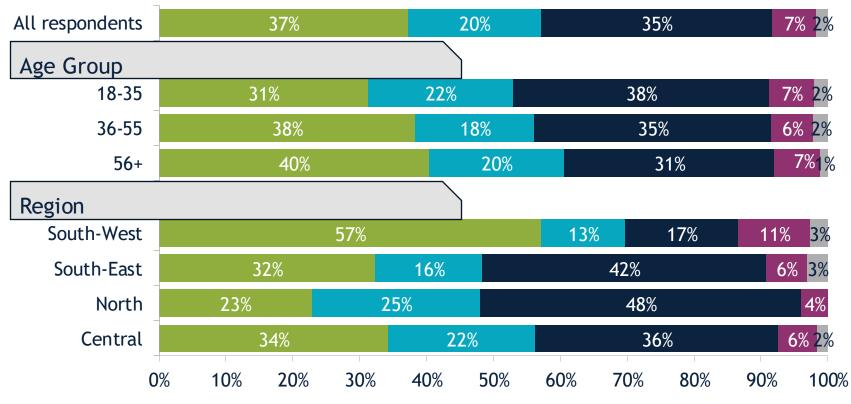


Reforms



A PROJECT OF THE INTERNATIONAL REPUBLICAN INSTITUTE

How satisfied or dissatisfied are you with the pace of change in our country?

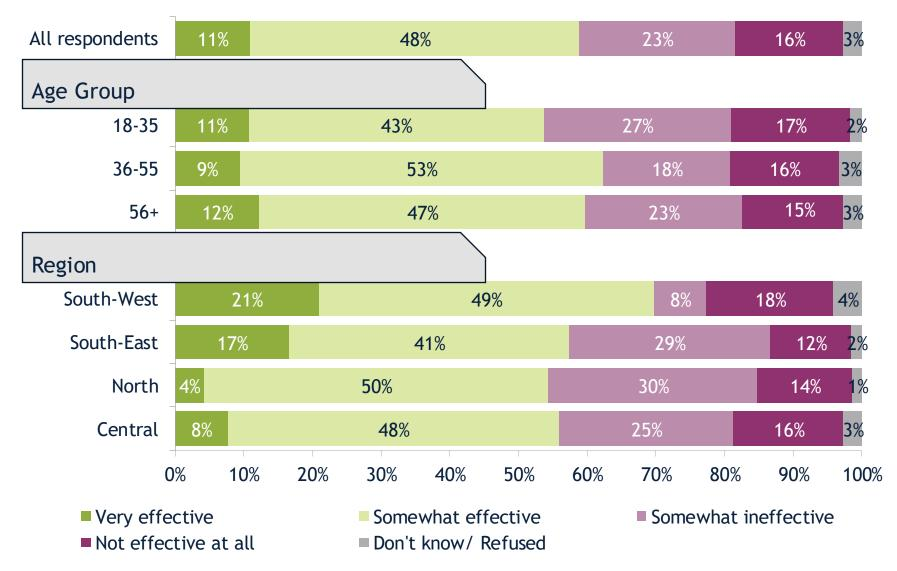


- I am satisfied; change is happening at the right pace
- I am dissatisfied; change is happening too slowly
- Don't know/ Refused

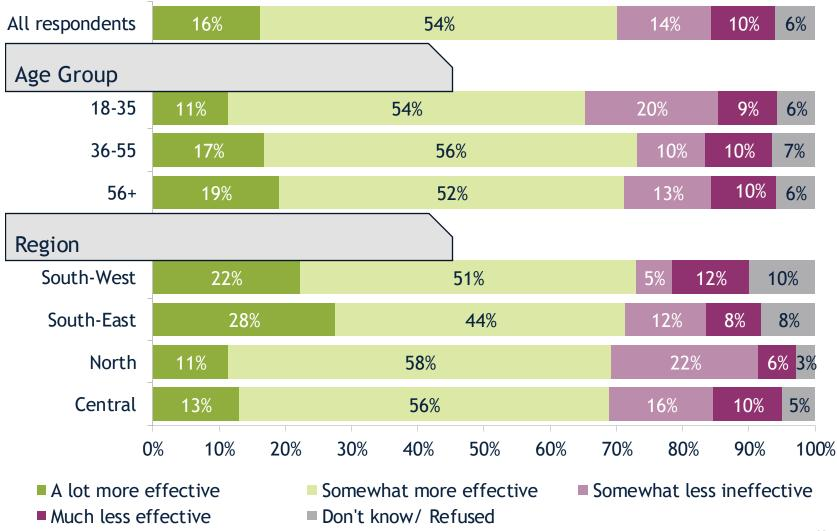
No change is taking place

I am dissatisfied; change is happening too fast

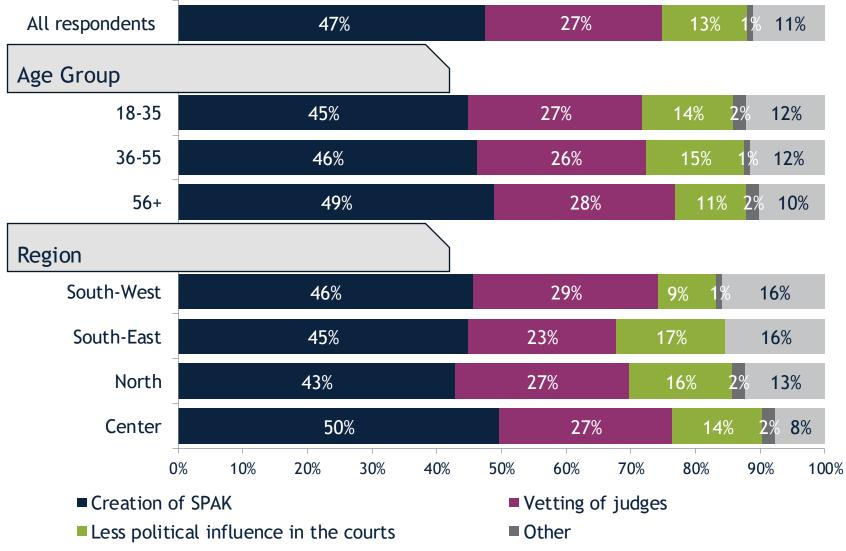
How effective or ineffective do you think is Albania's justice system?



In the past few years, there have been changes in Albania's justice system, such as the vetting of judges and the creation of the SPAK. Do you think those changes have made the Albanian justice system more or less effective?



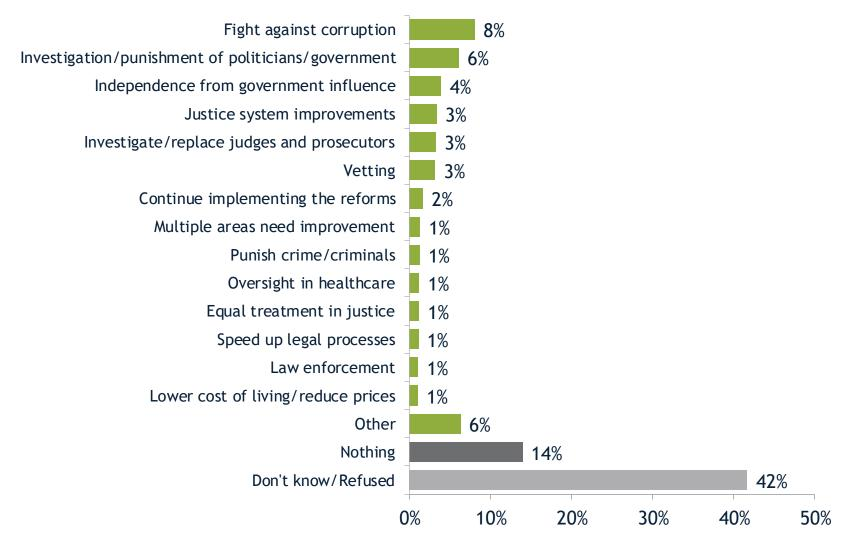
Albanian justice system reforms have produced several changes. Which of the following changes do you think has been the best outcome of justice reforms?



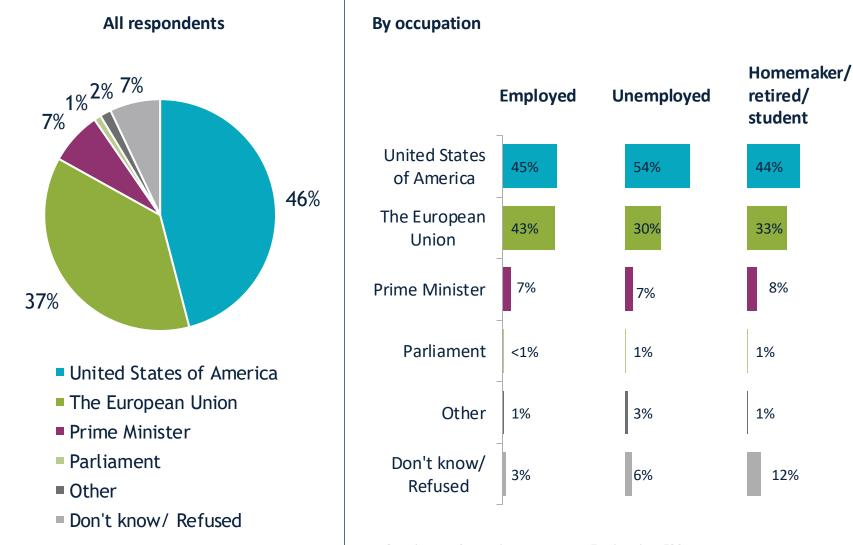
Don't know/Refused

When thinking about justice system reforms, what is the most important thing that remains to be done?

(Spontaneous response)



Who do you trust the most to monitor new justice institutions, including SPAK and the courts?

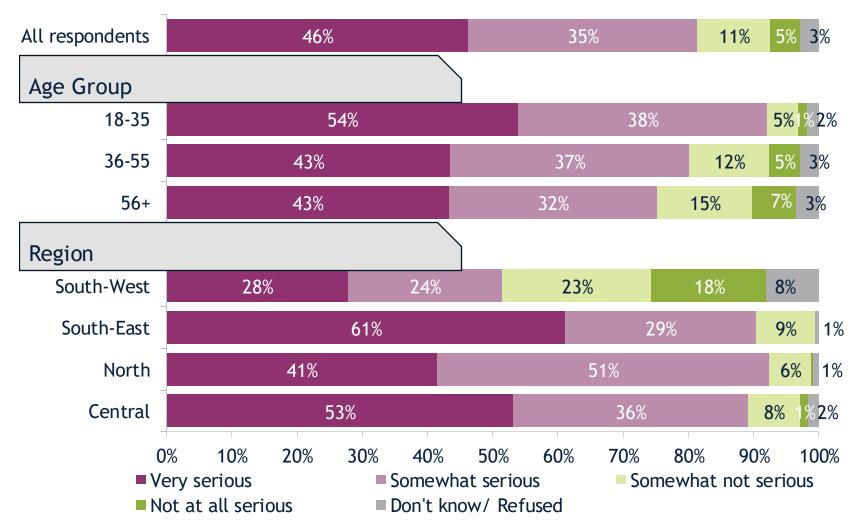


Corruption

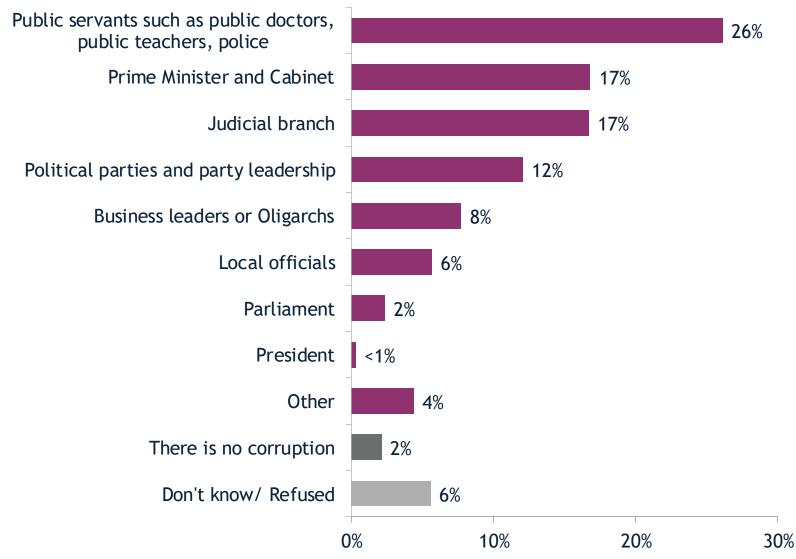


A PROJECT OF THE INTERNATIONAL REPUBLICAN INSTITUTE

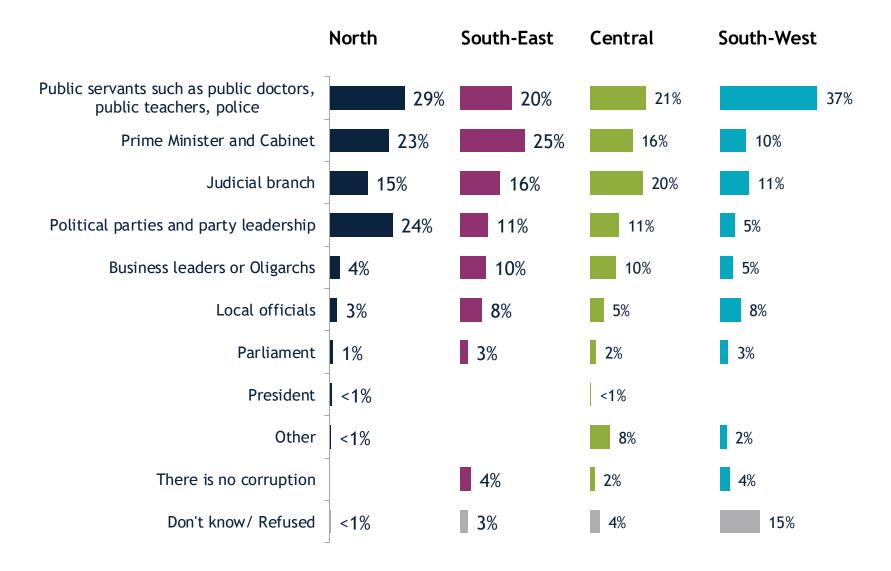
When I say corruption, I mean having to do a favor, give a gift or pay a bribe because someone misuses their position for personal gains. Do you believe that corruption in our country is a serious problem or not?



At which level of government is corruption most prevalent?

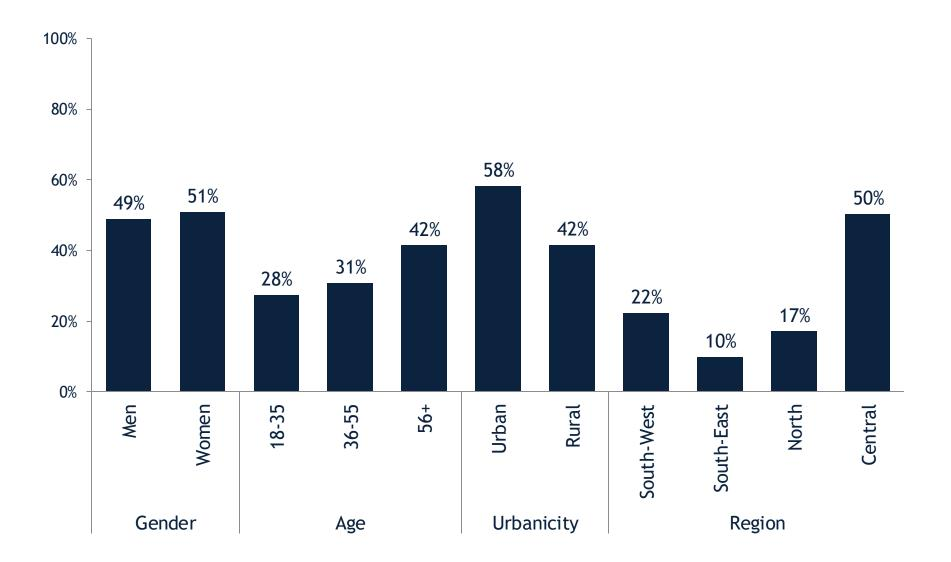


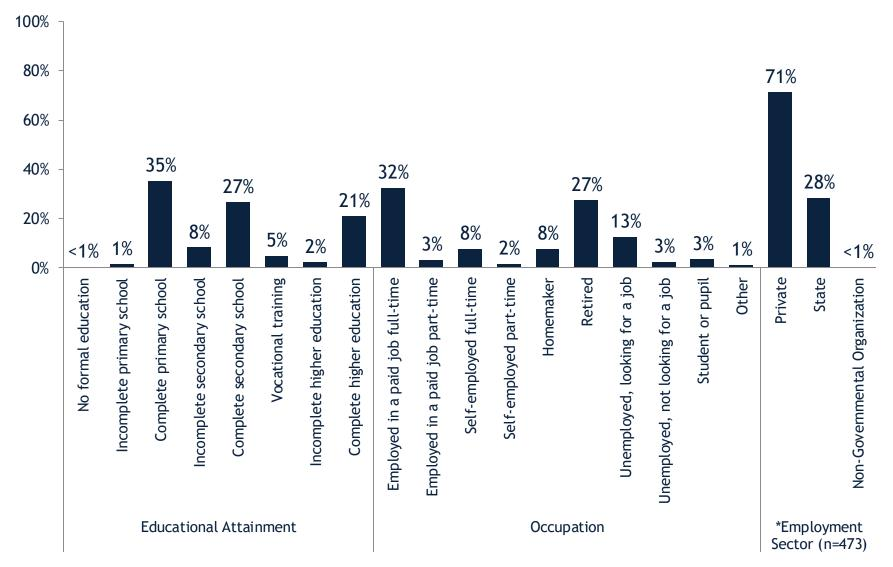
At which level of government is corruption most prevalent?

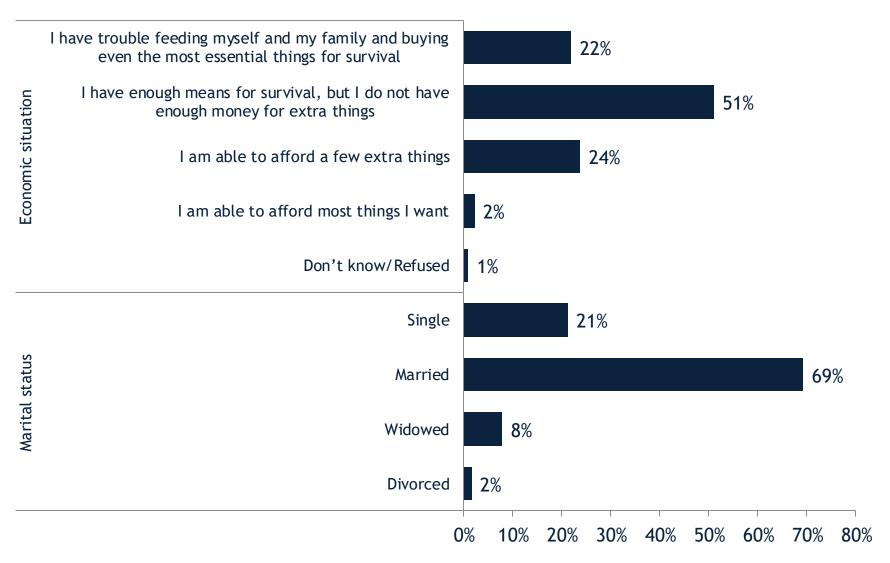


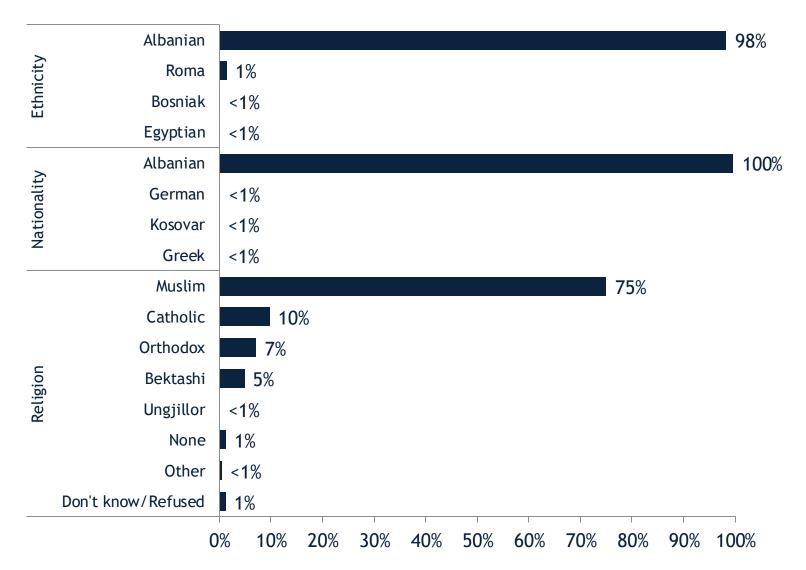


A PROJECT OF THE INTERNATIONAL REPUBLICAN INSTITUTE

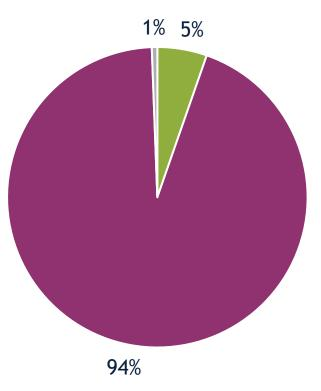








Are you a member of a political party?





Don't know/Refused

Center for Insights in Survey Research 202.408.9450 | info@IRI.org

www.IRI.org





A PROJECT OF THE INTERNATIONAL REPUBLICAN INSTITUTE